# Nassau Council on Aging

2014 Annual Agency Profile

<b>General Information</b>	Genera	Information	on
----------------------------	--------	-------------	----

#### **Service Consumption**

56,591 Annual Unlinked Trips (UPT)

#### **Service Supplied**

366,909 Annual Vehicle Revenue Miles (VRM) 27,233 Annual Vehicle Revenue Hours (VRH)

## Summary of Operating Expenses (OE)

\$1,046,462 Total Operating Expenses

#### **Database Information**

**Operation Characteristics** 

**NTDID:** 4R02-41114 **Reporter Type:** Rural General Public Transit

#### **Sources of Operating Funds Expended** \$27,070 Fare Revenues \$20,794 Local Funds State Funds \$498,040 Federal Assistance \$500,558 Other Funds \$0 **Total Operating Funds Expended** \$1,046,462

## **Sources of Capital Funds Expended**

Fare Revenues	\$0
Local Funds	\$0
State Funds	\$0
Federal Assistance	\$0
Other Funds	\$0
Total Capital Funds Expended	<b>\$0</b>

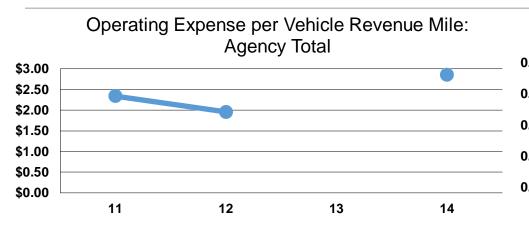
## **Modal Characteristics**

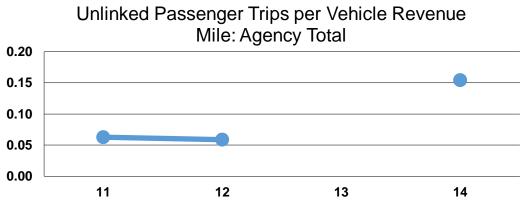
-	Vehicles Operated at Maximum Service			
Mode	Directly Operated	Purchased Transportation	Operating Expenses	Fare Revenues
Demand Response	8	-	\$527,248	\$19,174
Bus	8	-	\$519,214	\$7,896
Total	16	-	\$1,046,462	\$27,070

#### **Performance Measures**

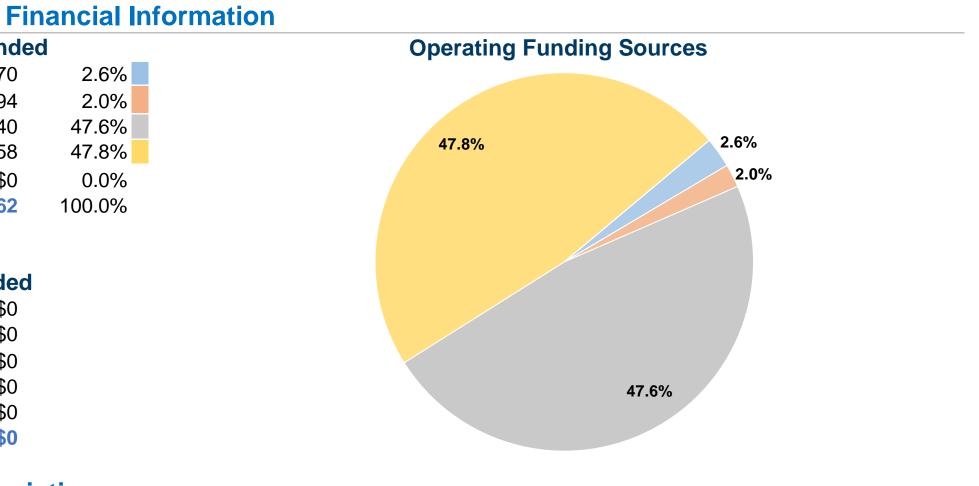
#### **Service Efficiency**

Mode	Operating Expenses per Vehicle Revenue Mile	Operating Expenses per Vehicle Revenue Hour
Demand Response	\$2.85	\$23.84
Bus	\$2.85	\$101.47
Total	\$2.85	\$38.43









#### **Uses of Capital** Annual Vehicle **Annual Vehicle** Annual Unlinked A **Revenue Hours** Trips **Revenue Miles** Funds 48,695 184,863 22,116 \$0 \$0 7,896 182,046 5,117 **\$0** 56,591 366,909 27,233

	Service Effectiveness		
Mode	Operating Expenses per Unlinked Passenger Trip	Unlinked Trips per Vehicle Revenue Mile	Unlinked Trips per Vehicle Revenue Hour
INICUE	• •	INITE	noui
Demand Response	\$10.83	0.3	2.2
Bus	\$65.76	0.0	1.5
Total	\$18.49	0.2	2.1