City of Broken Bow

2014 Annual Agency Profile

Broken Bow Public Transportation PO Box 504

Broken Bow, NE 68822

Financial Information

Service Consumption

4,379 Annual Unlinked Trips (UPT)

General Information

Service Supplied

16,221 Annual Vehicle Revenue Miles (VRM) 1,231 Annual Vehicle Revenue Hours (VRH)

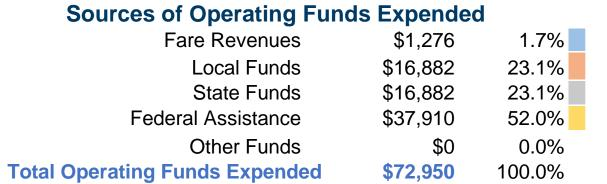
Summary of Operating Expenses (OE)

\$72,948 Total Operating Expenses

Database Information

NTDID: 7R04-70119

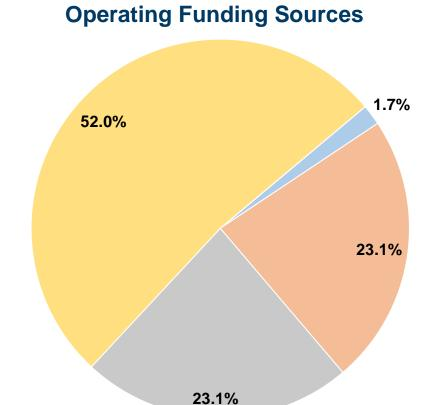
Reporter Type: Rural General Public Transit



Sources of Capital Funds Expended

Fare Revenues \$0
Local Funds \$0
State Funds \$0
Federal Assistance \$0
Other Funds \$0

Total Capital Funds Expended \$0



Modal Characteristics

Operation Characteristics

Vehicles Operated at Maximum Service

	Directly	Purchased	Operating	Fare	Uses of Capital	Annual Unlinked	Annual Vehicle	Annual Vehicle
Mode	Operated	Transportation	Expenses	Revenues	Funds	Trips	Revenue Miles	Revenue Hours
Demand Response	1	-	\$72,948	\$1,276	\$0	4,379	16,221	1,231
Total	1	-	\$72,948	\$1,276	\$0	4,379	16,221	1,231

Performance Measures

Demand Response

Mode

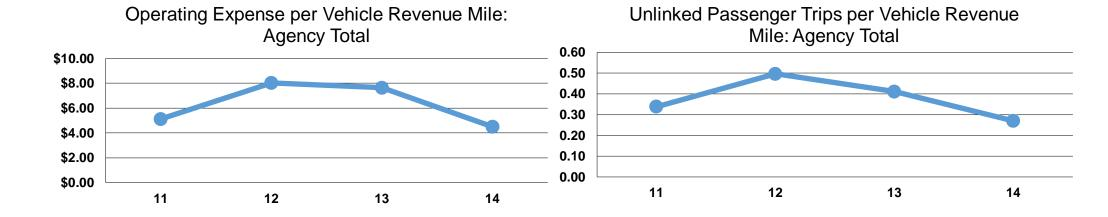
Total

Service Efficiency

Operating Expenses per
Vehicle Revenue Mile
\$4.50
\$59.26
\$4.50
\$59.26

Service Effectiveness

Operating Expenses Unlinked Trips per Unlinked Trips per Vehicle Revenue per Unlinked **Vehicle Revenue Passenger Trip** Mode Mile Hour **Demand Response** \$16.66 0.3 3.6 \$16.66 0.3 3.6 **Total**



Transit Manager: Ms. Kari Ruse