# **Cheyenne River Sioux Tribe**

**2014 Annual Agency Profile** 

Executive Director: Mr. Ron Baumgart 605-945-2360

#### **General Information**

## **Federally Recognized Tribal Statistical Areas**

41 Cheyenne River Reservation and Off-Reservation Trust Land, SD

## **Service Consumption**

23,301 Annual Unlinked Trips (UPT)

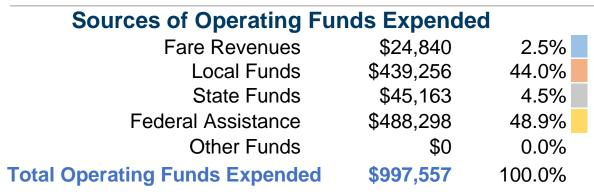
#### **Service Supplied**

254,904 Annual Vehicle Revenue Miles (VRM) 10,061 Annual Vehicle Revenue Hours (VRH)

#### **Database Information**

**NTDID:** 88158 Reporter Type: Tribal Reporter

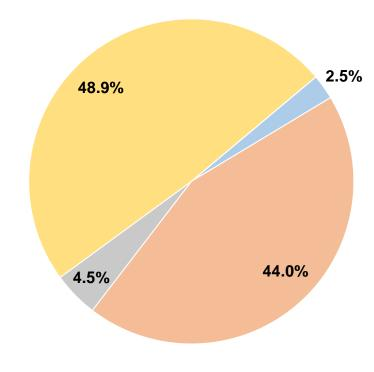
#### **Financial Information**



## **Sources of Capital Funds Expended**

Fare Revenues Local Funds \$0 State Funds \$0 Federal Assistance \$0 \$0 Other Funds **Total Capital Funds Expended \$0** 

## **Operating Funding Sources**



## **Modal Characteristics**

## **Operation Characteristics**

## **Vehicles Operated** at Maximum Service

	Uses of								
	Directly	Purchased	Operating	Fare	Capital	Annual	<b>Annual Vehicle</b>	<b>Annual Vehicle</b>	Average Fleet Age
Mode	Operated	Transportation	<b>Expenses</b>	Revenues	<b>Funds</b>	<b>Unlinked Trips</b>	Revenue Miles	Revenue Hours	in Years¹
Demand Response	-	7	\$997,557	\$24,840	\$0	23,301	254,904	10,061	
Total	-	7	\$997,557	\$24,840	<b>\$0</b>	23,301	254,904	10,061	

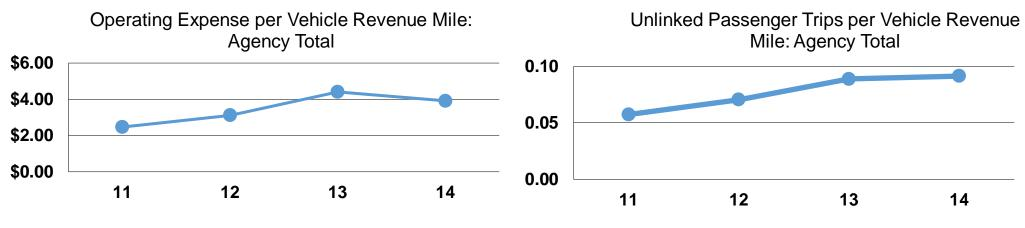
#### **Performance Measures**

## **Service Efficiency**

Mode	Operating Expenses per Vehicle Revenue Mile	Operating Expenses per Vehicle Revenue Hour
Demand Response	\$3.91	\$99.15
Total	\$3.91	\$99.15

#### **Service Effectiveness**

Mode	•	Unlinked Trips per Vehicle Revenue Mile	Unlinked Trips per Vehicle Revenue Hour
Demand Response	\$42.81	0.1	2.3
Total	\$42.81	0.1	2.3



#### Notes:

<sup>1</sup>Demand Response - Taxi (DT) and non-dedicated fleets do not report fleet age data.

<sup>\*</sup>This agency has a purchased transportation relationship in which they buy service from CCTS d/b/a River Cities Transit (NTDID: 80171), and in which the data are captured in this report for mode DR/PT.