Randolph, VT 05060

# Stagecoach Transportation Services, Inc.

2015 Annual Agency Profile

Public Transit Administrator: Ms. Barbara Donovan (802) 828-2828

**General Information** 



67,575 Annual Unlinked Trips (UPT)

#### **Service Supplied**

755,978 Annual Vehicle Revenue Miles (VRM) 27,396 Annual Vehicle Revenue Hours (VRH)

### Summary of Operating Expenses (OE)

\$2,075,926 Total Operating Expenses

#### **Database Information**

NTDID: 1R06-10168

Reporter Type: Rural General Public Transit

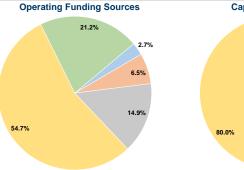
#### **Financial Information**

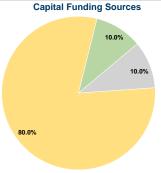


## **Sources of Capital Funds Expended**

\$75.77

Fare Revenues 0.0% Local Funds \$0 0.0% State Funds \$602 10.0% Federal Assistance \$4,817 80.0% 10.0% Other Funds \$602 **Total Capital Funds Expended** \$6,021 100.0%





## **Modal Characteristics**

#### **Operation Characteristics**

#### **Vehicles Operated** at Maximum Service

	Directly	Purchased Op	perating		Uses of Capital		Annual Vehicle Revenue	Annual Vehicle Revenue
Mode	Operated	Transportation Ex	kpenses	Fare Revenues	Funds	Annual Unlinked Trips	Miles	Hours
Bus	9	- \$	869,328	\$42,724	\$6,021	34,349	30,708	3,686
Commuter Bus	3	- \$	255,198	\$12,711	\$0	7,545	211,650	6,441
Demand Response	5	- \$	951,400	\$0	\$0	25,681	513,620	17,269
Total	17	- \$2,	,075,926	\$55,435	\$6,021	67,575	755,978	27,396

#### **Performance Measures**

Mode Bus Commuter Bus Demand Response


**Total** 

#### Service Efficiency

Operating Expenses per Vehicle Revenue Mile	Operating Expenses per Vehicle Revenue Hour
\$28.31	\$235.85
\$1.21	\$39.62
\$1.85	\$55.09

Servi	ICP.	H††	'ectiv	/en/	225

Mode	Operating Expenses per Unlinked Passenger Trip	Unlinked Trips per Vehicle Revenue Mile	Unlinked Trips per Vehicle Revenue Hour
Bus	\$25.31	1.1	9.3
Commuter Bus	\$33.82	0.0	1.2
Demand Response	\$37.05	0.1	1.5
Total	\$30.72	0.1	2.5



\$2.75