Des Moines, IA 50321

Heart of Iowa Regional Transit Agency

2015 Annual Agency Profile

Transit Programs Manager: Mr. Randy Barton

515-239-1872

General Information

Service Consumption

318,255 Annual Unlinked Trips (UPT)

Service Supplied

1,481,156 Annual Vehicle Revenue Miles (VRM) 113,620 Annual Vehicle Revenue Hours (VRH)

Summary of Operating Expenses (OE)

\$4,424,941 Total Operating Expenses

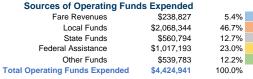
Database Information

NTDID: 7R01-70066

Reporter Type: Rural General Public Transit

Financial Information

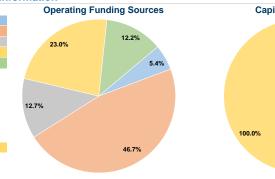
Total

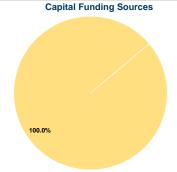


Sources of Capital Funds Expended

\$4,424,941

Fare Revenues	\$0	0.0%
Local Funds	\$0	0.0%
State Funds	\$0	0.0%
Federal Assistance	\$242,904	100.0%
Other Funds	\$0	0.0%
tal Capital Funds Expended	\$242,904	100.0%





0.2

2.8

Modal Characteristics

\$238,827

Operation Characteristics

Vehicles Operated

at Maximum Service			
Directly Operated	Purchased Transportation	Operating Expenses Fare Revenu	
58	30	\$4,424,941	\$238,827

Uses of Capital		Annual Vehicle Revenue	Annual Vehicle Revenue
Funds	Annual Unlinked Trips	Miles	Hours
\$242,904	318,255	1,481,156	113,620
\$242.904	318.255	1.481.156	113.620

Performance Measures

Demand Response

Mode

Service Efficiency

	Operating Expenses per	Operating Expenses per
Mode	Vehicle Revenue Mile	Vehicle Revenue Hour
Demand Response	\$2.99	\$38.95
Total	\$2.99	\$38.95

58

		Service Effectiveness		
Mod	e	Operating Expenses per Unlinked Passenger Trip	Unlinked Trips per Vehicle Revenue Mile	Unlinked Trips per Vehicle Revenue Hour
Dem	and Reenance	\$13.90	0.2	2.8

\$13.90

