#### http://www.seirpc.com 211 N. Gear Avenue

West Burlington, IA 52655

Southeast Iowa Regional Planning Commission 2015 Annual Agency Profile

Transit Programs Manager: Mr. Randy Barton 515-239-1872

#### **General Information**

# **Service Consumption**

142,912 Annual Unlinked Trips (UPT)

## **Service Supplied**

362,258 Annual Vehicle Revenue Miles (VRM) 20,397 Annual Vehicle Revenue Hours (VRH)

#### Summary of Operating Expenses (OE)

\$1,112,622 Total Operating Expenses

#### **Database Information**

NTDID: 7R01-70217

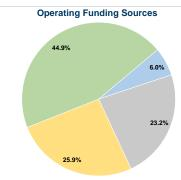
Reporter Type: Rural General Public Transit

#### **Financial Information**



### Sources of Capital Funds Expended

Fare Revenues	\$0
Local Funds	\$0
State Funds	\$0
Federal Assistance	\$0
Other Funds	\$0
Capital Funds Expended	\$0



### **Modal Characteristics**

#### **Operation Characteristics**

### **Vehicles Operated**

at Maximum Service

	Directly	Purchased	Operating	
Mode	Operated	Transportation	Expenses	Fare Revenues
Demand Response	20	-	\$1,112,622	\$66,759
Total	20	-	\$1,112,622	\$66,759

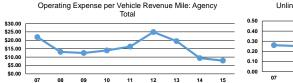
Uses of Capital		Annual Vehicle Revenue	Annual Vehicle Revenue
Funds	Annual Unlinked Trips	Miles	Hours
\$0	142,912	362,258	20,397
\$0	142,912	362,258	20,397

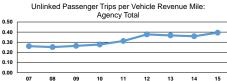
#### **Performance Measures**

#### Service Efficiency

Mode	Operating Expenses per Vehicle Revenue Mile	Operating Expenses per Vehicle Revenue Hour
Demand Response	\$3.07	\$54.55
Total	\$3.07	\$54.55

	Service Effectiveness		
Mode	Operating Expenses per Unlinked Passenger Trip	Unlinked Trips per Vehicle Revenue Mile	Unlinked Trips per Vehicle Revenue Hour
Demand Response	\$7.79	0.4	7.0
Total	\$7.79	0.4	7.0





Total