http://www.svtbus.org/

9571 Ethan Wade Way SE PO Box 969 Snoqualmie, WA 98065

Snoqualmie Indian Tribe

2016 Annual Agency Profile

Grants Financial Manager: Mr. Daryl Fitch

General Information

Federally Recognized Tribal Statistical Areas

Snoqualmie Reservation, WA

Service Consumption

3,438 Annual Unlinked Trips (UPT)

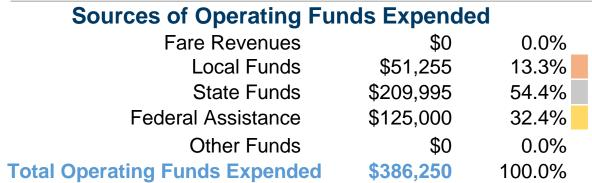
Service Supplied

93,112 Annual Vehicle Revenue Miles (VRM) 2,802 Annual Vehicle Revenue Hours (VRH)

Database Information

NTDID: 00015 Reporter Type: Tribal Reporter

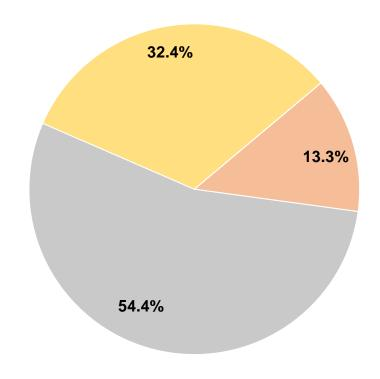
Financial Information



Sources of Capital Funds Expended

Fare Revenues Local Funds \$0 State Funds \$0 \$0 Federal Assistance Other Funds \$0 **Total Capital Funds Expended \$0**

Operating Funding Sources



Modal Characteristics

Operation Characteristics

Vehicles Operated at Maximum Service

Operating Expenses per

Vehicle Revenue Mile

	Uses of								
	Directly	Purchased	Operating	Fare	Capital	Annual	Annual Vehicle	Annual Vehicle	Average Fleet Age
Mode	Operated	Transportation	Expenses	Revenues	Funds	Unlinked Trips	Revenue Miles	Revenue Hours	in Years ^a
Demand Response	4	-	\$211,250	\$0	\$0	3,438	93,112	2,802	6.1
Total	4	_	\$211,250	\$0	\$0	3.438	93.112	2.802	

Performance Measures

Demand Response

Service Efficiency

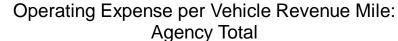
\$2.27

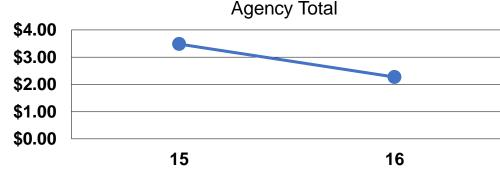
\$2.27

Operating Expenses per Vehicle Revenue Hour					
\$75.39					
\$75.39					

Service Effectiveness

	Operating Expenses		Unlinked Trips per
	per Unlinked	Unlinked Trips per	Vehicle Revenue
Mode	Passenger Trip	Vehicle Revenue Mile	Hour
Demand Response	\$61.45	0.0	1.2
Total	\$61.45	0.0	1.2





Notes:

Mode

Total

^aDemand Response - Taxi (DT) and non-dedicated fleets do not report fleet age data.