Confederated Tribes and Bands of The Yakama Nation

2016 Annual Agency Profile

401 Fort Road Toppenish, WA 98948

Economic Development Director: Ms. Karen Cunningham

General Information

Federally Recognized Tribal Statistical Areas

Yakama Nation Reservation and Off-Reservation Trust Land, WA

Service Consumption

33,791 Annual Unlinked Trips (UPT)

Service Supplied

147,059 Annual Vehicle Revenue Miles (VRM) 5,794 Annual Vehicle Revenue Hours (VRH)

Database Information

NTDID: 00111 Reporter Type: Tribal Reporter

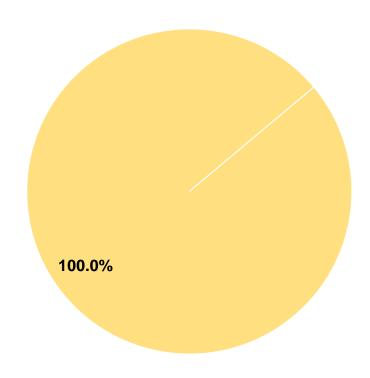
Financial Information



Sources of Capital Funds Expended

Fare Revenues \$0 Local Funds \$0 \$0 State Funds \$0 Federal Assistance Other Funds \$0 **Total Capital Funds Expended** \$0

Operating Funding Sources



Modal Characteristics

Operation Characteristics

Vehicles Operated at Maximum Service

					Uses of				
	Directly	Purchased	Operating	Fare	Capital	Annual	Annual Vehicle	Annual Vehicle	Average Fleet Age
Mode	Operated	Transportation	Expenses	Revenues	Funds	Unlinked Trips	Revenue Miles	Revenue Hours	in Years ^a
Demand Response	2	-	\$4,793	\$0	\$0	793	4,508	258	4.3
Bus	5	-	\$420,965	\$0	\$0	32,998	142,551	5,536	4.3
Total	7	-	\$425,758	\$0	\$0	33,791	147,059	5,794	

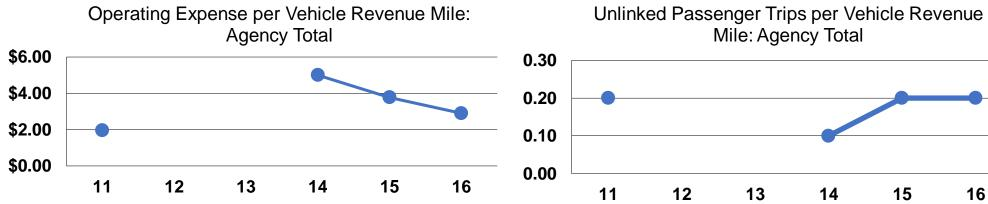
Performance Measures

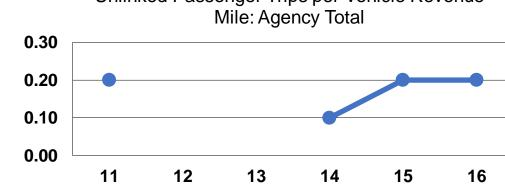
Service Efficiency

Mode	Operating Expenses per Vehicle Revenue Mile	Operating Expenses per Vehicle Revenue Hour
Demand Response	\$1.06	\$18.58
Bus	\$2.95	\$76.04
Total	\$2.90	\$73.48

Service Effectiveness

Mode	Operating Expenses per Unlinked Passenger Trip	Unlinked Trips per Vehicle Revenue Mile	Unlinked Trips per Vehicle Revenue Hour
Demand Response	\$6.04	0.2	3.1
Bus	\$12.76	0.2	6.0
Total	\$12.60	0.2	5.8





Notes:

^aDemand Response - Taxi (DT) and non-dedicated fleets do not report fleet age data.