Village of Kiryas Joel

2016 Annual Agency Profile

General Information

Urbanized Area (UZA) Statistics - 2010 Census

Poughkeepsie-Newburgh, NY-NJ 327 **Square Miles**

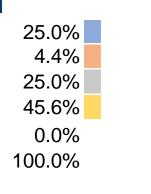
423,566 Population

89 Pop. Rank out of 498 UZAs

Financial Information



Operating Funding Sources



Mode

Total

Bus

Service Area Statistics

1 Square Miles 22,246 Population

Service Consumption

145,737 Annual Unlinked Trips (UPT)

Service Supplied

86,625 Annual Vehicle Revenue Miles (VRM)

7,280 Annual Vehicle Revenue Hours (VRH)

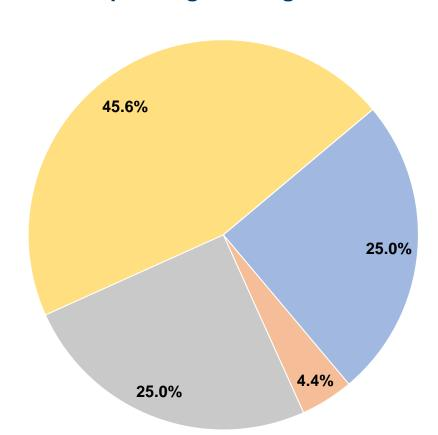
Database Information

NTDID: 20187

Reporter Type: Reduced Reporter

Sources of Capital Funds Expended

Fare Revenues \$0 \$0 Local Funds \$0 State Funds Federal Assistance \$0 Other Funds \$0 **Total Capital Funds Expended \$0**



Modal Characteristics

Operation Characteristics

Vehicles Operated at Maximum Service

					Uses of				
	Directly	Purchased	Operating	Fare	Capital	Annual	Annual Vehicle	Annual Vehicle	Average Fleet Age
Mode	Operated	Transportation	Expenses	Revenues	Funds	Unlinked Trips	Revenue Miles	Revenue Hours	in Years ^a
Bus	4	-	\$662,080	\$165,398	\$0	145,737	86,625	7,280	3.0
Total	4	-	\$662,080	\$165,398	\$0	145,737	86,625	7,280	

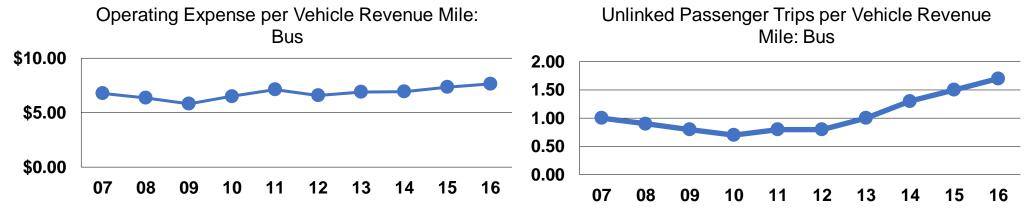
Performance Measures

Service Efficiency

Operating Expenses per Vehicle Revenue Mile	Operating Expenses per Vehicle Revenue Hour		
\$7.64	\$90.95		
\$7.64	\$90.95		

Service Effectiveness

Operating Expenses		Unlinked Trips per
per Unlinked	Unlinked Trips per	Vehicle Revenue
Passenger Trip	Vehicle Revenue Mile	Hour
\$4.54	1.7	20.0
\$4.54	1.7	20.0



Notes:

Mode

Total

Bus

^aDemand Response - Taxi (DT) and non-dedicated fleets do not report fleet age data.