Toa Baja, PR 00951-2359

Municipality of Toa Baja

2016 Annual Agency Profile

Transit Coordinator: Ms. Carmen Rivera Morales

General Information

Urbanized Area (UZA) Statistics - 2010 Census

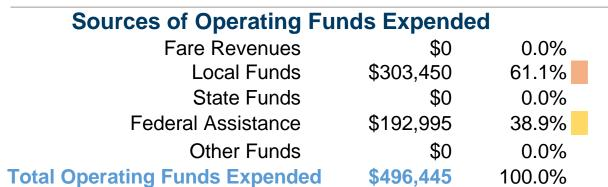
San Juan, PR

867 **Square Miles**

2,148,346 Population

21 Pop. Rank out of 498 UZAs

Financial Information



Sources of Capital Funds Expended

Fare Revenues

Federal Assistance

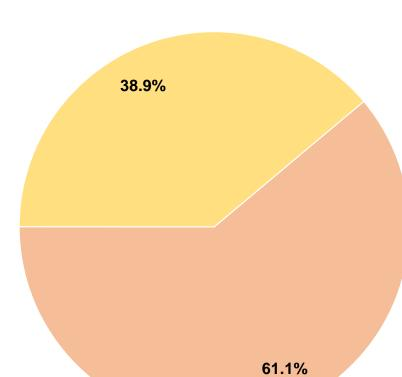
Total Capital Funds Expended

Local Funds

State Funds

Other Funds





Service Area Statistics

30 **Square Miles** 89,609 Population

Service Consumption

226,371 Annual Unlinked Trips (UPT)

Service Supplied

134,654 Annual Vehicle Revenue Miles (VRM) 20,288 Annual Vehicle Revenue Hours (VRH)

Database Information

NTDID: 40182

Reporter Type: Reduced Reporter

Modal Characteristics

\$0 \$0

\$0

\$0

\$0

\$0

Operation Characteristics

Vehicles Operated at Maximum Service

	Uses of									
	Directly	Purchased	Operating	Fare	Capital	Annual	Annual Vehicle	Annual Vehicle	Average Fleet Age	
Mode	Operated	Transportation	Expenses	Revenues	Funds	Unlinked Trips	Revenue Miles	Revenue Hours	in Years ^a	
Demand Response	6	-	\$242,245	\$0	\$0	14,331	62,727	10,512	5.0	
Bus	4	-	\$254,200	\$0	\$0	212,040	71,927	9,776	5.4	
Total	10	_	\$496,445	\$0	\$0	226.371	134.654	20.288		

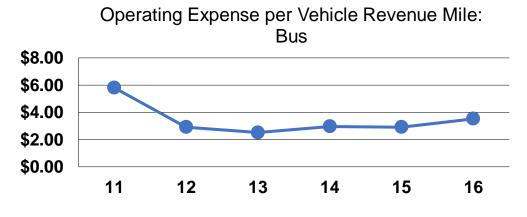
Performance Measures

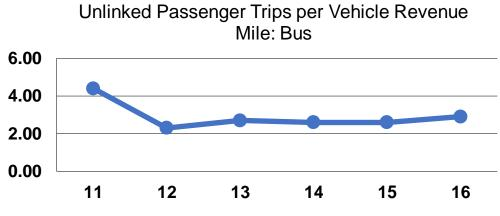
Service Efficiency

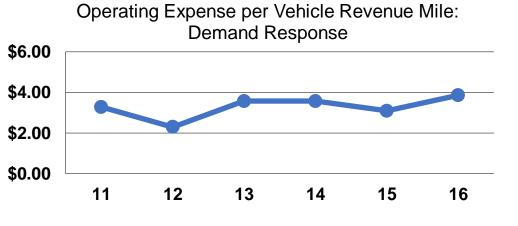
Mode	Operating Expenses per Vehicle Revenue Mile	Operating Expenses per Vehicle Revenue Hour
Demand Response	\$3.86	\$23.04
Bus	\$3.53	\$26.00
Total	\$3.69	\$24.47

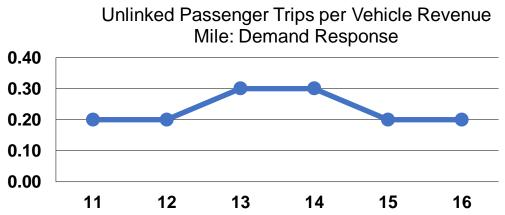
Service Effectiveness

Mode	Operating Expenses per Unlinked Passenger Trip	Unlinked Trips per Vehicle Revenue Mile	Unlinked Trips per Vehicle Revenue Hour
Demand Response	\$16.90	0.2	1.4
Bus	\$1.20	3.0	21.7
Total	\$2.19	1.7	11.2









Notes:

^aDemand Response - Taxi (DT) and non-dedicated fleets do not report fleet age data.