Madison County Citizens Services Agency

2016 Annual Agency Profile

1005 West Peace Street Public Transit Director: Mrs. Shirley Wilson Canton, MS 39046-3735



Service Consumption

42,807 Annual Unlinked Trips (UPT)

Service Supplied

175,839 Annual Vehicle Revenue Miles (VRM) 8,421 Annual Vehicle Revenue Hours (VRH)

Summary of Operating Expenses (OE)

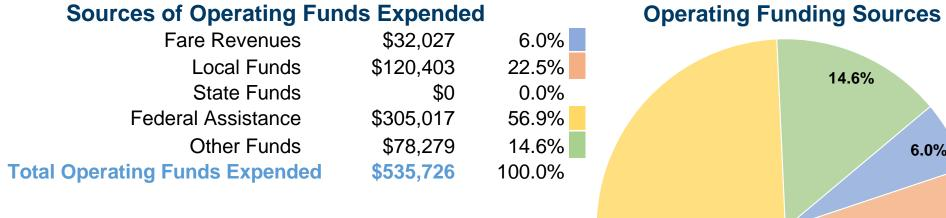
\$535,726 Total Operating Expenses

Database Information

NTDID: 4R05-40969

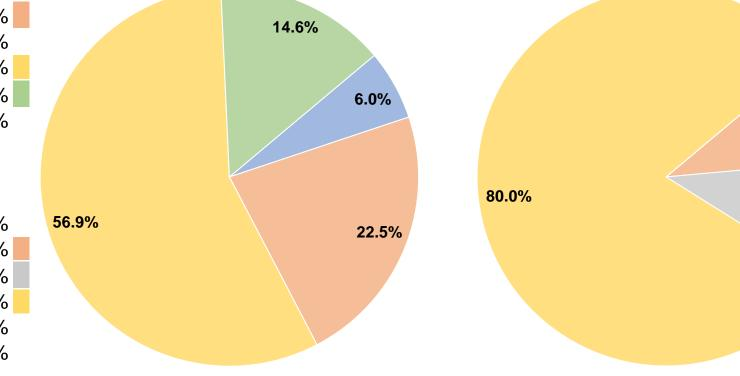
Reporter Type: Rural General Public Transit

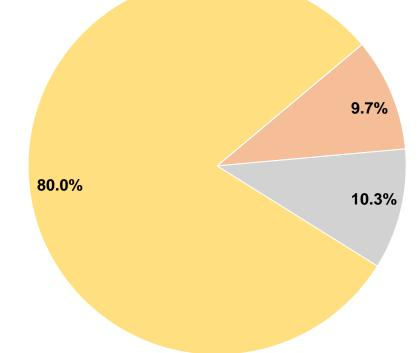
Financial Information



Sources of Capital Funds Expended

Fare Revenues	\$0	0.0%
Local Funds	\$8,049	9.7%
State Funds	\$8,593	10.3%
Federal Assistance	\$66,568	80.0%
Other Funds	\$0	0.0%
Total Capital Funds Expended	\$83,210	100.0%





Capital Funding Sources

Modal Characteristics

Operation Characteristics

Vehicles Operated at Maximum Service

	Directly	Purchased	Operating	Fare	Uses of Capital	Annual Unlinked	Annual Vehicle	Annual Vehicle
Mode	Operated	Transportation	Expenses	Revenues	Funds	Trips	Revenue Miles	Revenue Hours
Demand Response	9	-	\$535,726	\$32,027	\$83,210	42,807	175,839	8,421
Total	9	-	\$535,726	\$32,027	\$83,210	42,807	175,839	8,421

Performance Measures

Total

Service Efficiency

	Operating Expenses per	Operating Expenses pe	
Mode	Vehicle Revenue Mile	Vehicle Revenue Hou	
Demand Response	\$3.05	\$63.62	
Total	\$3.05	\$63.62	

Service Effectiveness

	Operating Expenses per Unlinked	Unlinked Trips per Vehicle Revenue	Unlinked Trips per Vehicle Revenue
Mode	Passenger Trip	Mile	Hour
Demand Response	\$12.51	0.2	5.1
Total	\$12.51	0.2	5.1

