## **Pine Bluff Transit**

**2016 Annual Agency Profile** 

Pine Bluff, AR 71601 Mayor: Mrs. Shirley Washington

## **General Information**

## **Urbanized Area (UZA) Statistics - 2010 Census**

Pine Bluff, AR

37 **Square Miles** 

53,495 **Population** 

475 Pop. Rank out of 498 UZAs

## **Financial Information**



**Sources of Capital Funds Expended** 

Fare Revenues

Federal Assistance

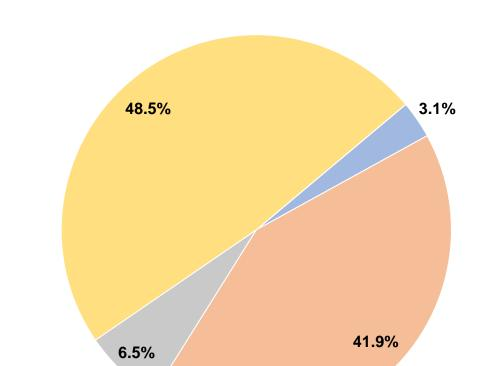
**Total Capital Funds Expended** 

Local Funds

State Funds

Other Funds

## Operating Funding Sources



## **Service Area Statistics**

15 **Square Miles** 

49,083 Population

## **Service Consumption**

71,560 Annual Unlinked Trips (UPT)

## **Service Supplied**

240,002 Annual Vehicle Revenue Miles (VRM) 15,600 Annual Vehicle Revenue Hours (VRH)

#### **Database Information**

**NTDID:** 60034

Reporter Type: Reduced Reporter

## **Modal Characteristics**

\$0 \$0

\$0

\$0

\$0

**\$0** 

## **Operation Characteristics**

# Vehicles Operated at Maximum Service

	Uses of								
	Directly	Purchased	Operating	Fare	Capital	Annual	<b>Annual Vehicle</b>	<b>Annual Vehicle</b>	Average Fleet Age
Mode	Operated	Transportation	<b>Expenses</b>	Revenues	<b>Funds</b>	<b>Unlinked Trips</b>	<b>Revenue Miles</b>	<b>Revenue Hours</b>	in Years <sup>a</sup>
Demand Response	2	<u>-</u>	\$60,843	\$6,846	\$0	4,505	31,541	3,120	4.5
Bus	7	-	\$1,348,953	\$36,810	\$0	67,055	208,461	12,480	3.5
Total	9	_	\$1,409,796	\$43,656	\$0	71.560	240.002	15.600	

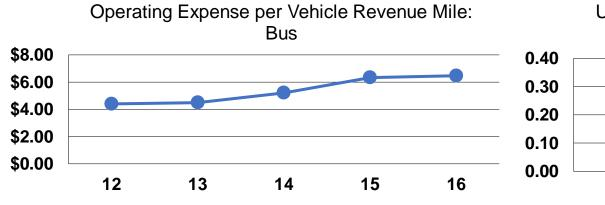
### **Performance Measures**

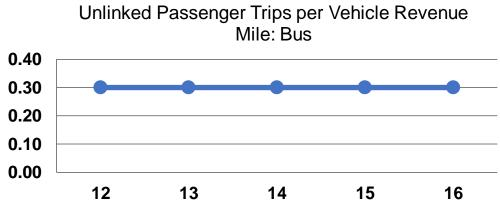
## **Service Efficiency**

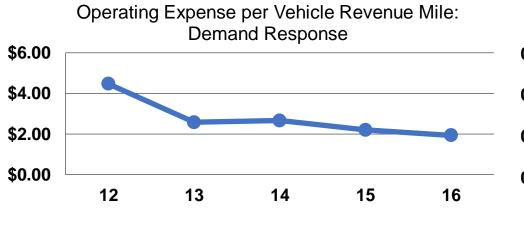
Mode	Operating Expenses per Vehicle Revenue Mile	Operating Expenses per Vehicle Revenue Hour
Demand Response	\$1.93	\$19.50
Bus	\$6.47	\$108.09
Total	\$5.87	\$90.37

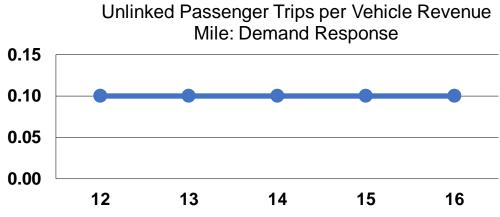
#### Service Effectiveness

		0011100 21100111011000						
Mode	Operating Expenses per Unlinked Passenger Trip		Unlinked Trips per Vehicle Revenue Hour					
Demand Respon	• .	0.1	1.4					
Bus	\$20.12	0.3	5.4					
Total	\$19.70	0.3	4.6					









#### Notes:

<sup>a</sup>Demand Response - Taxi (DT) and non-dedicated fleets do not report fleet age data.