St. Tammany Parish Government

2016 Annual Agency Profile

21410 Koop Drive Mandeville, LA 70471

Directr of Grants : Ms. Jeanne Betbeze

General Information

Urbanized Area (UZA) Statistics - 2010 Census

Slidell, LA

59 **Square Miles**

91,151 **Population**

318 Pop. Rank out of 498 UZAs

Other UZAs Served

0 Louisiana Non-UZA, 327 Mandeville-Covington, LA

Service Area Statistics

127 **Square Miles** 181,284 **Population**

Service Consumption

75,968 Annual Unlinked Trips (UPT)

Service Supplied

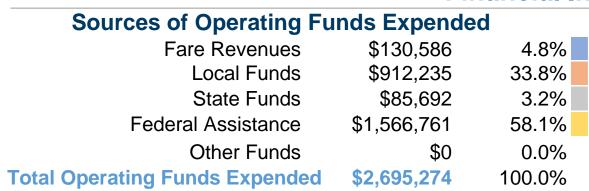
553,901 Annual Vehicle Revenue Miles (VRM) 36,423 Annual Vehicle Revenue Hours (VRH)

Database Information

NTDID: 60109

Reporter Type: Reduced Reporter

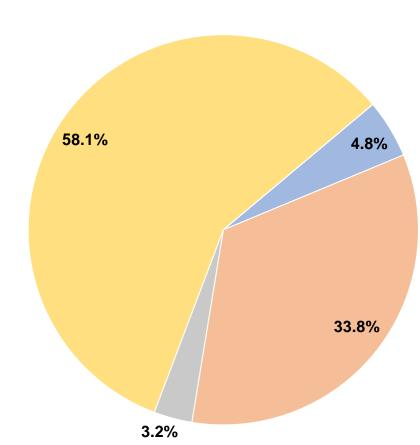
Financial Information



Sources of Capital Funds Expended

Fare Revenues	\$0
Local Funds	\$0
State Funds	\$0
Federal Assistance	\$0
Other Funds	\$0
Total Capital Funds Expended	\$0

Operating Funding Sources



Modal Characteristics

Operation Characteristics

Vehicles Operated at Maximum Service

	Uses of								
	Directly	Purchased	Operating	Fare	Capital	Annual	Annual Vehicle	Annual Vehicle	Average Fleet Age
Mode	Operated	Transportation	Expenses	Revenues	Funds	Unlinked Trips	Revenue Miles	Revenue Hours	in Years ^a
Demand Response	-	22	\$2,598,320	\$130,586	\$0	75,968	553,901	36,423	3.1
Total	-	22	\$2,598,320	\$130,586	\$0	75,968	553,901	36,423	

Performance Measures

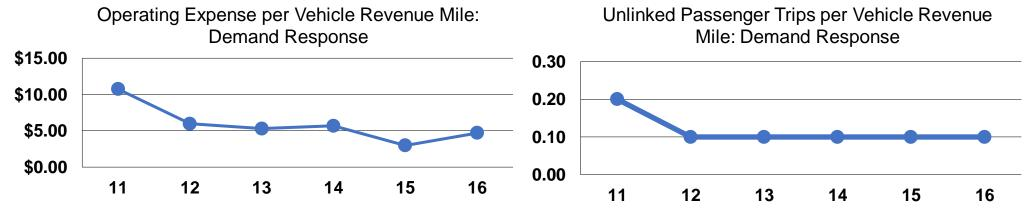
Demand Response

Service Efficiency

Operating Expenses per	Operating Expenses per	
Vehicle Revenue Mile	Vehicle Revenue Hour	
\$4.69	\$71.34	
\$4.60	\$71.34	
\$4.69	\$71	

Service Effectiveness

	Unlinked Trips per		
	per Unlinked	Unlinked Trips per	Vehicle Revenue
Mode	Passenger Trip	Vehicle Revenue Mile	Hour
Demand Response	\$34.20	0.1	2.1
Total	\$34.20	0.1	2.1



Notes:

Mode

Total

^aDemand Response - Taxi (DT) and non-dedicated fleets do not report fleet age data.