## **Butler County Department on Aging**

**2016 Annual Agency Profile** 

2101 Dearborn Suite 302

Augusta, KS 67010

Butler County Administrator: Mr. William Johnson

#### **General Information**

## **Urbanized Area (UZA) Statistics - 2010 Census**

Wichita, KS

215 **Square Miles** 472,870 **Population** 

83 Pop. Rank out of 498 UZAs

#### **Other UZAs Served**

0 Kansas Non-UZA

### **Service Area Statistics**

1,482 **Square Miles** 65,827 **Population** 

#### **Service Consumption**

16,731 Annual Unlinked Trips (UPT)

#### **Service Supplied**

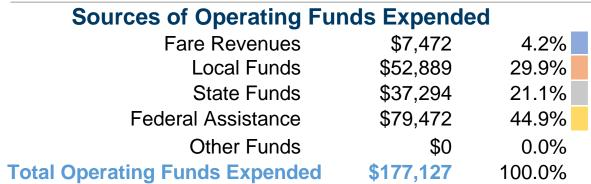
76,361 Annual Vehicle Revenue Miles (VRM) 4,909 Annual Vehicle Revenue Hours (VRH)

#### **Database Information**

**NTDID:** 70056

Reporter Type: Reduced Reporter

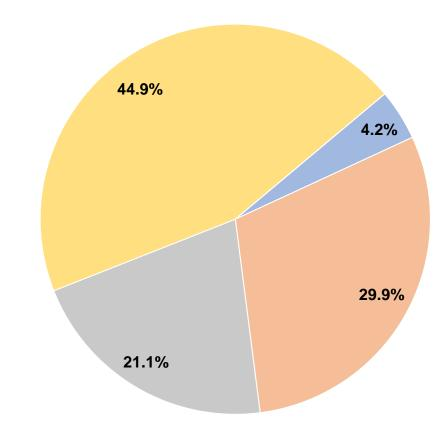
## **Financial Information**



## **Sources of Capital Funds Expended**

• • • • • • • • • • • • • • • • • • •	
Fare Revenues	\$0
Local Funds	\$0
State Funds	\$0
Federal Assistance	\$0
Other Funds	\$0
Total Capital Funds Expended	<b>\$0</b>

## **Operating Funding Sources**



## **Modal Characteristics**

### **Operation Characteristics**

# Vehicles Operated at Maximum Service

	Uses of								
	Directly	Purchased	Operating	Fare	Capital	Annual	<b>Annual Vehicle</b>	<b>Annual Vehicle</b>	Average Fleet Age
Mode	Operated	<b>Transportation</b>	<b>Expenses</b>	Revenues	<b>Funds</b>	<b>Unlinked Trips</b>	<b>Revenue Miles</b>	<b>Revenue Hours</b>	in Years <sup>a</sup>
Demand Response	7	-	\$177,127	\$7,472	\$0	16,731	76,361	4,909	5.0
Total	7	_	\$177.127	\$7.472	\$0	16.731	76.361	4.909	

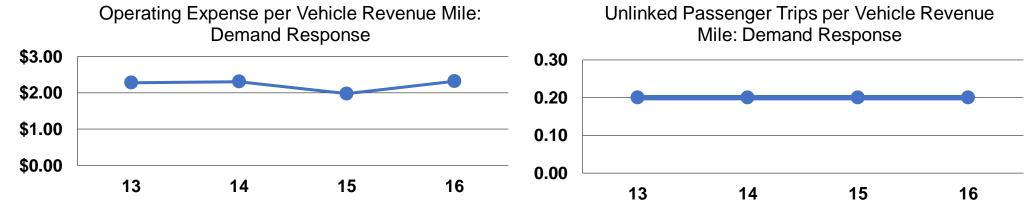
#### **Performance Measures**

### **Service Efficiency**

Operating Expenses per
Vehicle Revenue Mile
\$2.32
\$36.08
\$2.32
\$36.08

#### **Service Effectiveness**

	Operating Expenses		Unlinked Trips per	
	per Unlinked	Unlinked Trips per	Vehicle Revenue	
Mode	Passenger Trip	Vehicle Revenue Mile	Hour	
Demand Response	\$10.59	0.2	3.4	
Total	\$10.59	0.2	3.4	



#### Notes:

Mode

**Total** 

**Demand Response** 

<sup>a</sup>Demand Response - Taxi (DT) and non-dedicated fleets do not report fleet age data.