# **McDuffie County Commission Transit**

2019 Annual Agency Profile

180 Sweetwater Road Thomson, GA 30824-8712



#### **Service Consumption**

24,967 Annual Unlinked Trips (UPT)

#### Service Supplied

117,343 Annual Vehicle Revenue Miles (VRM) 8,447 Annual Vehicle Revenue Hours (VRH)

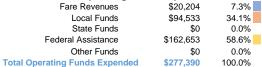
#### Summary of Operating Expenses (OE)

\$277,390 Total Operating Expenses

#### **Database Information**

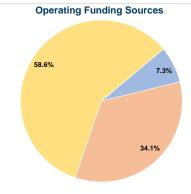
NTDID: 4R03-41055

Reporter Type: Rural General Public Transit



# **Sources of Capital Funds Expended**

Fare Revenues Local Funds \$0 State Funds \$0 Federal Assistance \$0 Other Funds \$0 **Total Capital Funds Expended** \$0



#### **Modal Characteristics**

\$277,390

## **Operation Characteristics**

### **Vehicles Operated** at Maximum Service

Mode	Operated	Purchased Transportation	Operating Expenses	Fare Revenues
Total	6	_	\$277.390	\$20.204

Uses of Capital		Annual Vehicle	Annual Vehicle
Funds	Annual Unlinked Trips	Revenue Miles	Revenue Hours
\$0	24,967	117,343	8,447
\$0	24.967	117.343	8.447

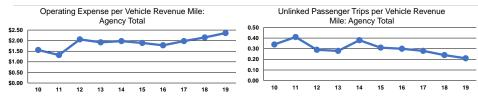
#### **Performance Measures**

#### Service Efficiency

	Vehicle Revenue Mile	
Mode		
Demand Response	\$2.36	
Total	\$2.36	

Operating Expenses per Vehicle Revenue Hour \$32.84

	Service Effectiveness		
Mode	Operating Expenses per Unlinked Passenger Trip	Unlinked Trips per Vehicle Revenue Mile	Unlinked Trips per Vehicle Revenue Hour
Demand Response Total	\$11.11 <b>\$11.11</b>	0.2	3.0 3.0



Operating Expenses no