2019 Annual Agency Profile

Executive Director of Programs: Ms. Miyah Danielson (218) 878-7540

General Information

Federally Recognized Tribal Statistical Areas

Fond du Lac Reservation and Off-Reservation Trust Land, MN--WI

Service Consumption

28,835 Annual Unlinked Trips (UPT)

Service Supplied

305,890 Annual Vehicle Revenue Miles (VRM) 16,662 Annual Vehicle Revenue Hours (VRH)

Database Information

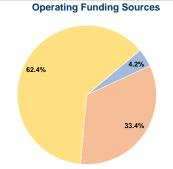
NTDID: 55246 Reporter Type: Tribal Reporter

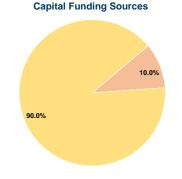
Financial Information



Sources of Capital Funds Expended

Sources of Capital Fullus Experided				
Fare Revenues	\$0	0.0%		
Local Funds	\$13,512	10.0%		
State Funds	\$0	0.0%		
Federal Assistance	\$121,608	90.0%		
Other Funds	\$0	0.0%		
Total Capital Funds Expended	\$135,120	100.0%		





Modal Characteristics

Operation Characteristics

Vehicles Operated at Maximum Service

					Uses of				
	Directly	Purchased	Operating	Fare	Capital	Annual	Annual Vehicle	Annual Vehicle	Average Fleet Age
Mode	Operated	Transportation	Expenses	Revenues	Funds	Unlinked Trips	Revenue Miles	Revenue Hours	in Years ^a
Demand Response	4	-	\$643,785	\$26,068	\$135,120	24,759	240,480	13,766	2.0
Bus	1	-	\$85,918	\$4,750	\$0	4,076	65,410	2,896	4.9
Total	5	_	\$729.703	\$30.818	\$135,120	28.835	305.890	16.662	

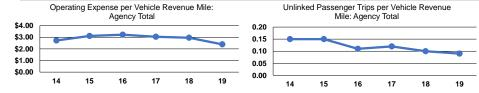
Performance Measures

Service Efficiency

Mode	Operating Expenses per Vehicle Revenue Mile	Operating Expenses per Vehicle Revenue Hour
Demand Response	\$2.68	\$46.77
Bus	\$1.31	\$29.67
Total	\$2.39	\$43.79

Service Effectiveness

	COLVICO ELICOLIVOLICO		
Mode	Operating Expenses per Unlinked Passenger Trip	Unlinked Trips per Vehicle Revenue Mile	Unlinked Trips per Vehicle Revenue Hour
Demand Response	\$26.00	0.1	1.8
Bus	\$21.08	0.1	1.4
Total	\$25.31	0.1	1.7



Notes:

^aDemand Response - Taxi (DT) and non-dedicated fleets do not report fleet age data.