#### **Choctaw Nation of Oklahoma**

2019 Annual Agency Profile

P.O. Box 146 Hugo, OK 74743

Director: Mr. Johnny James 580-326-9753



Federally Recognized Tribal Statistical Areas

Choctaw OTSA, OK

#### **Service Consumption**

43,088 Annual Unlinked Trips (UPT)

#### Service Supplied

1,258,629 Annual Vehicle Revenue Miles (VRM) 29,769 Annual Vehicle Revenue Hours (VRH)

#### **Database Information**

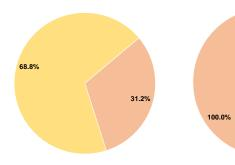
NTDID: 60003 Reporter Type: Tribal Reporter

#### **Financial Information**

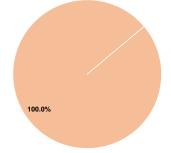


#### Sources of Capital Funds Expended

Jources of Capital Lunus Experided						
Fare Revenues	\$0	0.0%				
Local Funds	\$5,701	100.0%				
State Funds	\$0	0.0%				
Federal Assistance	\$0	0.0%				
Other Funds	\$0	0.0%				
Total Capital Funds Expended	\$5,701	100.0%				



**Operating Funding Sources** 



**Capital Funding Sources** 

#### **Modal Characteristics**

#### **Operation Characteristics**

### Vehicles Operated at Maximum Service

					Uses of				
	Directly	Purchased	Operating	Fare	Capital	Annual	Annual Vehicle	Annual Vehicle	Average Fleet Age
Mode	Operated	Transportation	Expenses	Revenues	Funds	Unlinked Trips	Revenue Miles	Revenue Hours	in Years <sup>a</sup>
Demand Response	29	-	\$2,593,965	\$0	\$5,701	43,088	1,258,629	29,769	4.0
Total	29	-	\$2,593,965	\$0	\$5,701	43,088	1,258,629	29,769	

#### **Performance Measures**

### Service Efficiency

Mode	Operating Expenses per Vehicle Revenue Mile	Operating Expenses per Vehicle Revenue Hour
Demand Response	\$2.06	\$87.14
Total	\$2.06	\$87.14

## Operating Expenses per Unlinked Unlir Mode Passenger Trip Vehicle

Demand Response

Total

Unlinke
Vehicle Rev

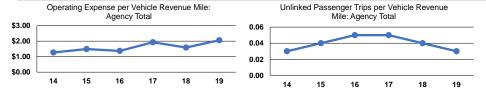
# Service Effectiveness Unlinked Trips per Vehicle Revenue Mile Vehicle Revenue Hour

1.4

1.4

0.0

0.0



#### Notes

<sup>a</sup>Demand Response - Taxi (DT) and non-dedicated fleets do not report fleet age data.