Okmulgee, OK 74447

P.O. Box 580

http://www.mcn-nsn.gov/

Muscogee (Creek) Nation

2019 Annual Agency Profile

Secretary of Interior: Mr. Jesse Allen (918) 549-2515

General Information



Creek OTSA, OK

Service Consumption

63,481 Annual Unlinked Trips (UPT)

Service Supplied

392,248 Annual Vehicle Revenue Miles (VRM) 20,642 Annual Vehicle Revenue Hours (VRH)

Database Information

NTDID: 66170

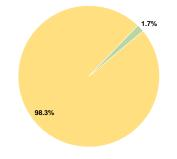
Reporter Type: Tribal Reporter

Financial Information

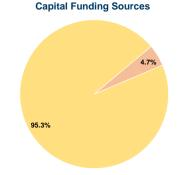




Fare Revenues 0.0% Local Funds \$47,675 4.7% State Funds \$0 0.0% Federal Assistance \$961,910 95.3% Other Funds 0.0% \$0 **Total Capital Funds Expended** \$1,009,585 100.0%



Operating Funding Sources



Modal Characteristics

Operation Characteristics

Vehicles Operated at Maximum Service

	Uses of Uses of								
	Directly	Purchased	Operating	Fare	Capital	Annual	Annual Vehicle	Annual Vehicle	Average Fleet Age
Mode	Operated	Transportation	Expenses	Revenues	Funds	Unlinked Trips	Revenue Miles	Revenue Hours	in Years ^a
Demand Response	22	-	\$863,758	\$0	\$1,009,585	58,735	373,403	18,747	5.4
Bus	1	-	\$66,343	\$0	\$0	4,746	18,845	1,895	6.0
Total	23	_	\$930.101	\$0	\$1.009.585	63.481	392.248	20.642	

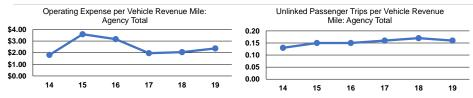
Performance Measures

Service Efficiency

	Operating Expenses per	Operating Expenses per	
Mode	Vehicle Revenue Mile	Vehicle Revenue Hour	
Demand Response	\$2.31	\$46.07	
Bus	\$3.52	\$35.01	
Total	\$2.37	\$45.06	

Sarvice Effectiveness

	Service Effectiveness					
Mode	Operating Expenses per Unlinked Passenger Trip	Unlinked Trips per Vehicle Revenue Mile	Unlinked Trips per Vehicle Revenue Hour			
Demand Response	\$14.71	0.2	3.1			
Bus	\$13.98	0.3	2.5			
Total	\$14.65	0.2	3.1			



Notes:

^aDemand Response - Taxi (DT) and non-dedicated fleets do not report fleet age data.