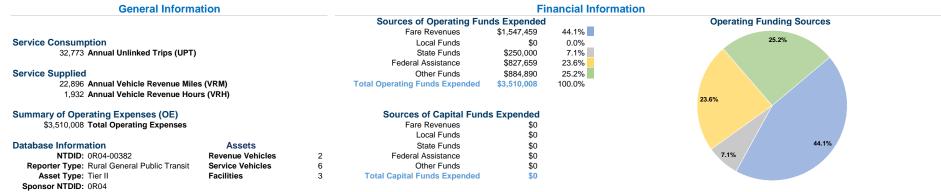
Inter-Island Ferry Authority 2020 Annual Agency Profile

333 Cold Storage Rd Ste 304 P.O. Box 470 Craig, Ak 99921



Modal Characteristics

Operation Characteristics

Vehicles Operated

\$153.30

at Maximum Service

| Mode | Directly Operated | Purchased Transportation | Operating Expenses | Fare Revenues | Uses of Capital Funds Annual Ur | linked Trips | Annual Vehicle Revenue Miles | Annual Vehicle Revenue Hours |
|-----------|----------------------|-----------------------------|-----------------------|------------------|------------------------------------|--------------|---------------------------------|---------------------------------|
| Ferryboat | 1 | - | \$3,510,008 | \$1,547,459 | \$0 | 32,773 | 22,896 | 1,932 |
| Total | 1 | - | \$3,510,008 | \$1,547,459 | \$0 | 32,773 | 22,896 | 1,932 |

\$1,816.77

Performance Measures

Mode

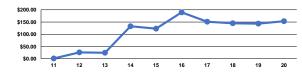
Ferryboat

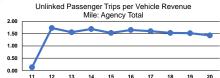
Service Efficiency

| Operating Expenses per | Operating Expenses per |
|------------------------|------------------------|
| Vehicle Revenue Mile | Vehicle Revenue Hour |
| \$153.30 | \$1.816.77 |

| | Service Effectiveness | | | | | |
|-----------|--|--|--|--|--|--|
| Mode | Operating Expenses per Unlinked Passenger Trip | Unlinked Trips per Vehicle Revenue Mile | Unlinked Trips per Vehicle Revenue Hour | | | |
| Ferryboat | \$107.10 | 1.4 | 17.0 | | | |
| Total | \$107.10 | 1.4 | 17.0 | | | |







Performance Measure Targets - 2021

Performance Measure - Asset Type - Target % not in State of Good Repair

Equipment - Automobiles - 10%

Equipment - Trucks and other Rubber Tire Vehicles - 30%

Facility - Administrative / Maintenance Facilities - 0%

Facility - Passenger / Parking Facilities - 0%

Rolling Stock - AO - Automobile - 29%

Rolling Stock - BU - Bus - 30% Rolling Stock - CU - Cutaway - 40%

Rolling Stock - MV - Minivan - 40%

Rolling Stock - SV - Sports Utility Vehicle - 100%

Rolling Stock - VN - Van - 35%