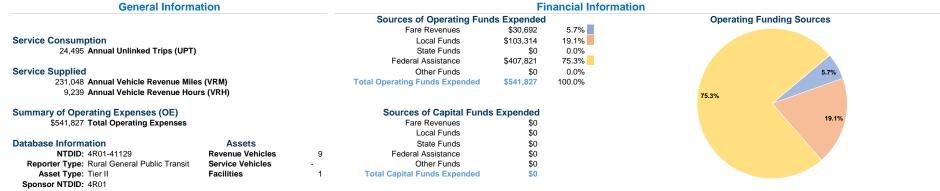
Pike Area Transit System

2020 Annual Agency Profile

301 Charles Meeks Ave P.O. Box 549 Troy, Al 36081-5049



Modal Characteristics

Operation Characteristics

Vehicles Operated

at Maximum Service

	Directly	Purchased	Operating	Fare	Uses of Capital	Annual '	Vehicle	Annual Vehicle
Mode	Operated	Transportation	Expenses	Revenues	Funds Annual Unlinked	Trips Revenu	e Miles	Revenue Hours
Demand Response	7	-	\$541,827	\$30,692	\$0 2	4,495	231,048	9,239
Total	7	-	\$541,827	\$30,692	\$0	4,495	231,048	9,239

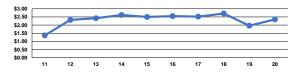
Performance Measures

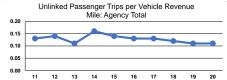
Service Efficiency

Mode	Operating Expenses per Vehicle Revenue Mile	Operating Expenses per Vehicle Revenue Hour
Demand Response	\$2.35	\$58.65
Total	\$2.35	\$58.65

Service Effectiveness Operating Expenses per Unlinked Unlinked Trips per Unlinked Trips per Passenger Trip Vehicle Revenue Mile Vehicle Revenue Hour Mode Demand Response \$22.12 0.1 2.7 Total \$22.12 0.1 2.7







Performance Measure Targets - 2021

Performance Measure - Asset Type - Target % not in State of Good Repair

Equipment - Trucks and other Rubber Tire Vehicles - 38%

Facility - Administrative / Maintenance Facilities - 20% Facility - Passenger / Parking Facilities - 20%

Rolling Stock - BU - Bus - 57%

Rolling Stock - CU - Cutaway - 40%

Rolling Stock - MV - Minivan - 36%

Rolling Stock - VN - Van - 57%