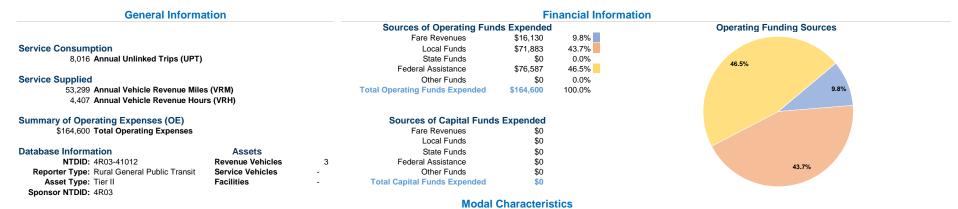
Chattooga County Transit 2020 Annual Agency Profile

10102 Commerce St P.O. Box 211

Summerville, Ga 30747-1357



Operation Characteristics

Vehicles Operated

at Maximum Service

	Directly	Purchased	Operating	Fare	Uses of Capital	Annual Vehic	cle Annual Vehicle
Mode	Operated	Transportation	Expenses	Revenues	Funds Annual Unlinked	Trips Revenue Mil	es Revenue Hours
Demand Response	3	-	\$164,600	\$16,130	\$0	8,016 53,2	99 4,407
Total	3	-	\$164,600	\$16,130	\$0	8,016 53,2	99 4,407

Performance Measures

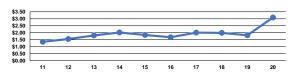
Service Efficiency

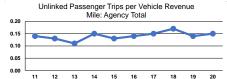
Mode	Operating Expenses per Vehicle Revenue Mile	Operating Expenses per Vehicle Revenue Hour
Demand Response	\$3.09	\$37.35
Total	\$3.09	\$37.35

Service Effectiveness

Mode Demand Response	Operating Expenses per Unlinked Passenger Trip \$20.53	Unlinked Trips per Vehicle Revenue Mile 0.2	Unlinked Trips per Vehicle Revenue Hour 1.8
Total	\$20.53	0.2	1.8







Performance Measure Targets - 2021

Performance Measure - Asset Type - Target % not in State of Good Repair

Equipment - Automobiles - 55%

Equipment - Trucks and other Rubber Tire Vehicles - 50% Facility - Administrative / Maintenance Facilities - 25%

Facility - Passenger / Parking Facilities - 10%

Rolling Stock - BU - Bus - 18%

Rolling Stock - CU - Cutaway - 8%

Rolling Stock - VN - Van - 35%