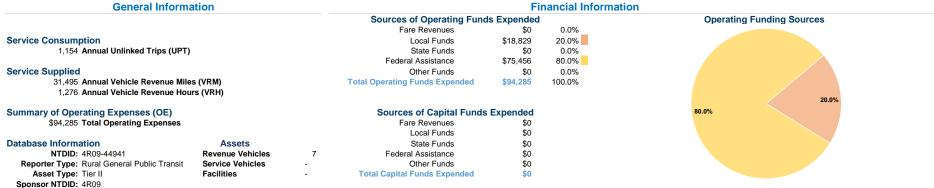
Municipality of Jayuya
2020 Annual Agency Profile

P.O. Box 488 Jayuya, Pr 00664-1409



# Modal Characteristics

Mode

Bus

**Total** 

#### **Operation Characteristics**

## Vehicles Operated

at Maximum Service

	Directly	Purchased	Operating	Fare	Uses of Capital		Annual Vehicle	Annual Vehicle
Mode	Operated	Transportation	Expenses	Revenues	Funds	Annual Unlinked Trips	Revenue Miles	Revenue Hours
Bus	7	-	\$94,285	\$0	\$0	1,154	31,495	1,276
Total	7		\$94,285	\$0	\$0	1,154	31,495	1,276

#### **Performance Measures**

Mode

Total

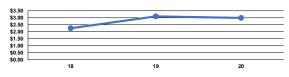
Bus

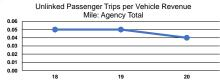
#### Service Efficiency

Operating Expenses per	Operating Expenses per		
Vehicle Revenue Mile	Vehicle Revenue Hour		
\$2.99	\$73.89		
\$2.99	\$73.89		

	Service Effectiveness						
Operating Expenses per Unlinked	Unlinked Trips per	Unlinked Trips per					
Passenger Trip	Vehicle Revenue Mile	Vehicle Revenue Hour					
\$81.70	0.0	0.9					
\$81.70	0.0	0.9					

#### Operating Expense per Vehicle Revenue Mile: Agency Total





### **Performance Measure Targets - 2021**

Performance Measure - Asset Type - Target % not in State of Good Repair

Equipment - Automobiles - 49%

Equipment - Trucks and other Rubber Tire Vehicles - 38%

Facility - Administrative / Maintenance Facilities - 9%

Facility - Passenger / Parking Facilities - 12%

Rolling Stock - AO - Automobile - 8%

Rolling Stock - BU - Bus - 17%

Rolling Stock - CU - Cutaway - 15%

Rolling Stock - FB - Ferryboat - 0%

Rolling Stock - MV - Minivan - 100%

Rolling Stock - VN - Van - 30%