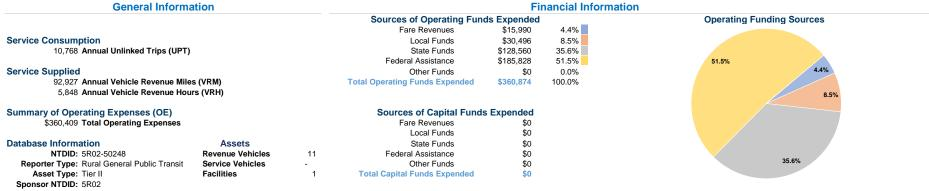
317 S Wayne St Ste 2 J Ste 1-B Angola, In 46703-1958



Modal Characteristics

Operation Characteristics

Vehicles Operated

at Maximum Service

Mode	Directly Operated	Purchased Transportation	Operating Expenses	Fare Revenues	Uses of Capital Funds Annual Unlinked T	Annual Vehicle ips Revenue Miles	Annual Vehicle Revenue Hours
Demand Response	5	· -	\$360,409	\$15,990	\$0 10,	768 92,927	5,848
Total	5	-	\$360,409	\$15,990	\$0 10,	768 92,927	5,848

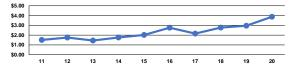
Performance Measures

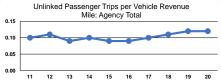
Service Efficiency

Mode	Operating Expenses per Vehicle Revenue Mile	Operating Expenses per Vehicle Revenue Hour	
Demand Response	\$3.88	\$61.63	
Total	\$3.88	\$61.63	

Service Effectiveness Operating Expenses per Unlinked Unlinked Trips per Unlinked Trips per Vehicle Revenue Mile Vehicle Revenue Hour Mode Passenger Trip Demand Response \$33.47 0.1 1.8 Total \$33.47 0.1 1.8

Operating Expense per Vehicle Revenue Mile: Agency Total





Performance Measure Targets - 2021

Performance Measure - Asset Type - Target % not in State of Good Repair

Facility - Administrative / Maintenance Facilities - 10%

Facility - Passenger / Parking Facilities - 0% Rolling Stock - AO - Automobile - 100%

Rolling Stock - CU - Cutaway - 63%

Rolling Stock - MV - Minivan - 76%

Rolling Stock - VN - Van - 95%