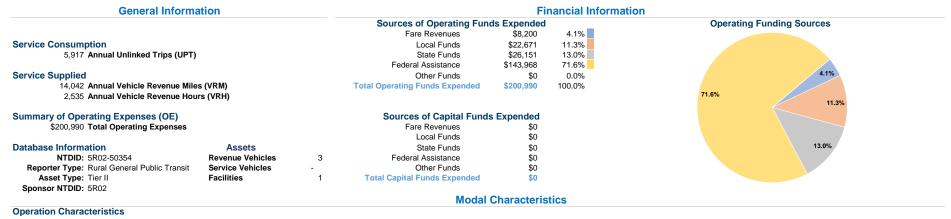
508 E 4Th St

# City of Huntingburg 2020 Annual Agency Profile

P.O. Box 10 Huntingburg, In 47542-1319



## Vehicles Operated

at Maximum Service

Mode	Directly Operated	Purchased Transportation	Operating Expenses	Fare Revenues	Uses of Capital Funds Annual Unlinked Trip	Annual Vehicle Revenue Miles	Annual Vehicle Revenue Hours
Demand Response	2	-	\$200,990	\$8,200	\$0 5,91	14,042	2,535
Total	2		\$200,990	\$8,200	\$0 5,91	14,042	2,535

#### **Performance Measures**

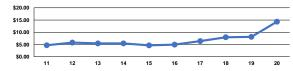
Mode Demand Response Total

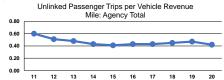
#### Service Efficiency

Operating Expenses per	Operating Expenses per		
Vehicle Revenue Mile	Vehicle Revenue Hou		
\$14.31	\$79.29		
¢1/ <sub>1</sub> 31	\$70.20		

	Service Effectiveness				
Mode	Operating Expenses per Unlinked Passenger Trip	Unlinked Trips per Vehicle Revenue Mile	Unlinked Trips per Vehicle Revenue Hour		
Demand Response	\$33.97	0.4	2.3		
Total	\$33.97	0.4	2.3		

#### Operating Expense per Vehicle Revenue Mile: Agency Total





### **Performance Measure Targets - 2021**

Performance Measure - Asset Type - Target % not in State of Good Repair

Facility - Administrative / Maintenance Facilities - 10%

Facility - Passenger / Parking Facilities - 0% Rolling Stock - AO - Automobile - 100%

Rolling Stock - CU - Cutaway - 63% Rolling Stock - MV - Minivan - 76%

Rolling Stock - VN - Van - 95%