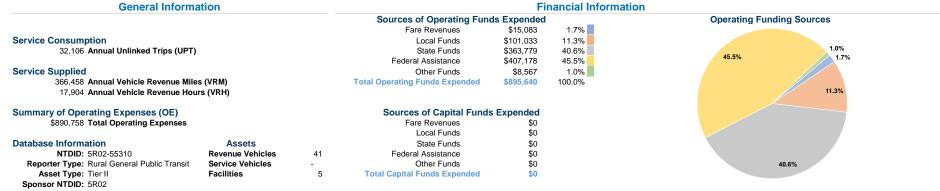
Kankakee-Iroquois Regional Planning Commission 2020 Annual Agency Profile

115 E Fourth St P.O. Box 127 Monon, In 47959-0000



Modal Characteristics

Operation Characteristics

Vehicles Operated at Maximum Service

	Directly	Purchased	Operating	Fare	Uses of Capital		Annual Vehicle	Annual Vehicle
Mode	Operated	Transportation	Expenses	Revenues	Funds Annual Unli	nked Trips	Revenue Miles	Revenue Hours
Demand Response	23	-	\$890,758	\$15,083	\$0	32,106	366,458	17,904
Total	23	-	\$890,758	\$15,083	\$0	32,106	366,458	17,904

Performance Measures

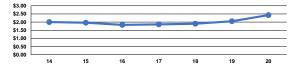
Service Efficiency

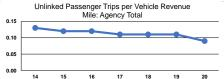
Mode	Operating Expenses per Vehicle Revenue Mile	Operating Expenses per Vehicle Revenue Hour
Demand Response	\$2.43	\$49.75
Total	\$2.43	\$49.75

Operating Expenses per Unlinked Unlinked Trips per Unlinked Trips per Passenger Trip Vehicle Revenue Mile Vehicle Revenue Hour Mode Demand Response \$27.74 0.1 Total \$27.74 0.1

Service Effectiveness







Performance Measure Targets - 2021

Performance Measure - Asset Type - Target % not in State of Good Repair

Facility - Administrative / Maintenance Facilities - 10%

Facility - Passenger / Parking Facilities - 0% Rolling Stock - AO - Automobile - 100%

Rolling Stock - CU - Cutaway - 63% Rolling Stock - MV - Minivan - 76%

Rolling Stock - VN - Van - 95%

1.8

1.8