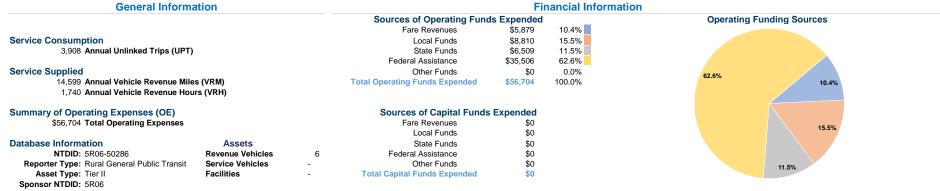
Grant County 2020 Annual Agency Profile

P.O. Box 383 Lancaster, Wi 53813



Modal Characteristics

Operation Characteristics

Vehicles Operated

at Maximum Service

	Directly	Purchased	Operating	Fare	Uses of Capital		Annual Vehicle	Annual Vehicle
Mode	Operated	Transportation	Expenses	Revenues	Funds Annual Unli	iked Trips	Revenue Miles	Revenue Hours
Demand Response	1	-	\$56,704	\$5,879	\$0	3,908	14,599	1,740
Total	1	-	\$56,704	\$5,879	\$0	3,908	14,599	1,740

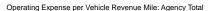
Performance Measures

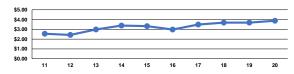
Service Efficiency

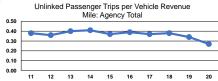
ModeVehicle Revenue MileVehicle Revenue HDemand Response\$3.88\$32Total\$3.88\$32

Service Effectiveness
Operating Expenses

Mode	per Unlinked Passenger Trip	Unlinked Trips per Vehicle Revenue Mile	Unlinked Trips per Vehicle Revenue Hour
Demand Response	\$14.51	0.3	2.2
Total	\$14.51	0.3	2.2







Performance Measure Targets - 2021

Performance Measure - Asset Type - Target % not in State of Good Repair

Equipment - Automobiles - 33%

Equipment - Trucks and other Rubber Tire Vehicles - 29%

Facility - Administrative / Maintenance Facilities - 10%

Facility - Passenger / Parking Facilities - 10%

Rolling Stock - AO - Automobile - 77% Rolling Stock - BU - Bus - 44%

Rolling Stock - CU - Cutaway - 47%

Rolling Stock - MV - Minivan - 51%

Rolling Stock - SB - School Bus - 0%

Rolling Stock - VN - Van - 27%