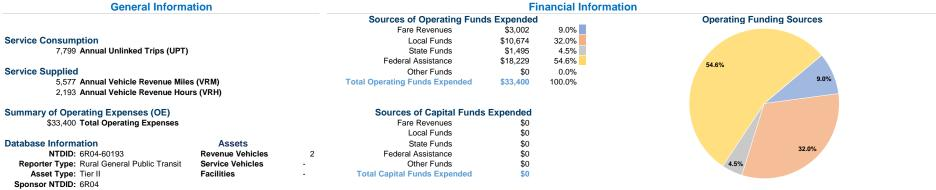
Town of Beaver, dba: Beaver City Transit 2020 Annual Agency Profile

30 W 2Nd St P.O. Box 698

Beaver, Ok 73932-0000



## **Modal Characteristics**

## **Operation Characteristics**

# **Vehicles Operated**

## at Maximum Service

	Directly	Purchased	Operating	Fare	Uses of Capital	Annual Ve	hicle Annual Vehicle
Mode	Operated	Transportation	Expenses	Revenues	Funds Annual Unlinked	Trips Revenue !	files Revenue Hours
Demand Response	2	-	\$33,400	\$3,002	\$0	7,799	5,577 2,193
Total	2	-	\$33,400	\$3,002	\$0	7,799	5,577 2,193

#### **Performance Measures**

#### Service Efficiency

Mode Demand Response	Operating Expenses per Vehicle Revenue Mile \$5.99	Operating Expenses per Vehicle Revenue Hour \$15.23
Total	\$5.99	\$15.23

Operating Expenses per Unlinked Unlinked Trips per Passenger Trip Vehicle Revenue Mile Mode Demand Response \$4.28 Total \$4.28

Service Effectiveness

1.4

1.4

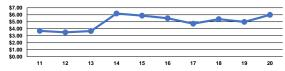
Unlinked Trips per

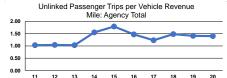
3.6

3.6

Vehicle Revenue Hour

## Operating Expense per Vehicle Revenue Mile: Agency Total





# **Performance Measure Targets - 2021**

Performance Measure - Asset Type - Target % not in State of Good Repair

Equipment - Automobiles - 0%

Equipment - Trucks and other Rubber Tire Vehicles - 67%

Facility - Administrative / Maintenance Facilities - 14%

Facility - Passenger / Parking Facilities - 0%

Rolling Stock - AO - Automobile - 100%

Rolling Stock - BR - Over-the-road Bus - 55%

Rolling Stock - BU - Bus - 32%

Rolling Stock - CU - Cutaway - 47%

Rolling Stock - MV - Minivan - 17%

Rolling Stock - SB - School Bus - 0%

Rolling Stock - SV - Sports Utility Vehicle - 74%

Rolling Stock - VN - Van - 11%