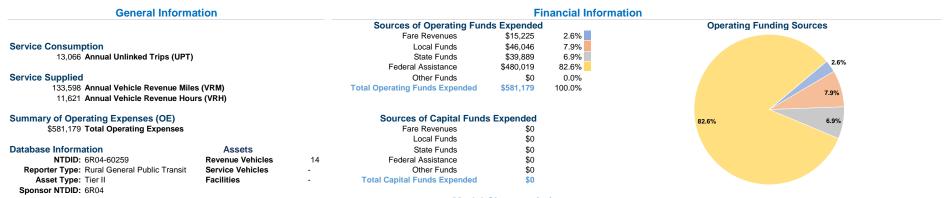
Central Oklahoma Community Action Agency, dba: Central Oklahoma Transit System 2020 Annual Agency Profile

131 N Bell P.O. Box 486 Shawnee, Ok 74801-6981



### **Modal Characteristics**

### **Operation Characteristics**

# **Vehicles Operated**

at Maximum Service

Mode	Directly Operated	Purchased Transportation	Operating Expenses	Fare Revenues	Uses of Capital Funds Annual Unlinked Trip	Annual Vehicle s Revenue Miles	Annual Vehicle Revenue Hours
Demand Response	8	· -	\$581,179	\$15,225	\$0 13,06	6 133,598	11,621
Total	8	-	\$581,179	\$15,225	\$0 13,06	6 133,598	11,621

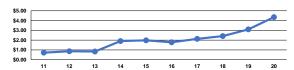
#### **Performance Measures**

#### Service Efficiency

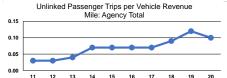
Mode	Operating Expenses per Vehicle Revenue Mile	Operating Expenses per Vehicle Revenue Hour
Demand Response Total	\$4.35	\$50.01 \$50.01
Total	\$4.35	\$50.01

	Service Effectiveness				
	Operating Expenses per Unlinked	Unlinked Trips per	Unlinked Trips per		
Mode	Passenger Trip	Vehicle Revenue Mile	Vehicle Revenue Hour		
Demand Response	\$44.48	0.1	1.1		
Total	\$44.48	0.1	1.1		

Convince Effectiveness



Operating Expense per Vehicle Revenue Mile: Agency Total



## **Performance Measure Targets - 2021**

Performance Measure - Asset Type - Target % not in State of Good Repair

Equipment - Automobiles - 0%

Equipment - Trucks and other Rubber Tire Vehicles - 67%

Facility - Administrative / Maintenance Facilities - 14%

Facility - Passenger / Parking Facilities - 0%

Rolling Stock - AO - Automobile - 100%

Rolling Stock - BR - Over-the-road Bus - 55%

Rolling Stock - BU - Bus - 32%

Rolling Stock - CU - Cutaway - 47%

Rolling Stock - MV - Minivan - 17% Rolling Stock - SB - School Bus - 0%

Rolling Stock - SV - Sports Utility Vehicle - 74%

Rolling Stock - VN - Van - 11%