Service Effectiveness

Unlinked Trips per

0.1

0.1

Passenger Trip Vehicle Revenue Mile

Unlinked Trips per

1.0

1.0

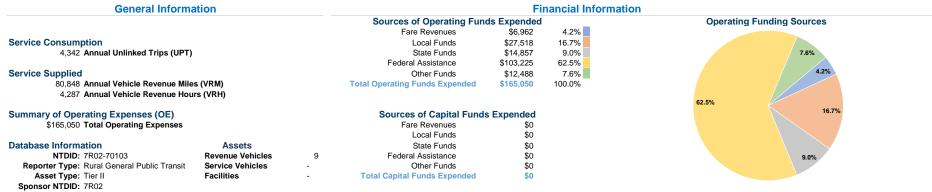
Vehicle Revenue Hour

Operating Expenses per Unlinked

\$38.01

\$38.01

610 Delaware St P.O. Box 212 Oskaloosa, Ks 66066-0000



### **Modal Characteristics**

Mode

Total

Demand Response

### **Operation Characteristics**

# **Vehicles Operated**

at Maximum Service

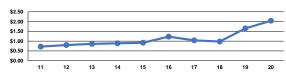
	Directly	Purchased	Operating	Fare	Uses of Capital		Annual Vehicle	Annual Vehicle
Mode	Operated	Transportation	Expenses	Revenues	Funds Annual Unlink	ed Trips	Revenue Miles	Revenue Hours
Demand Response	8	-	\$165,050	\$6,962	\$0	4,342	80,848	4,287
Total	8	-	\$165,050	\$6,962	\$0	4,342	80,848	4,287

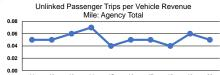
### **Performance Measures**

#### Service Efficiency

Mode	Operating Expenses per Vehicle Revenue Mile	Operating Expenses per Vehicle Revenue Hour
Demand Response	\$2.04	\$38.50
Total	\$2.04	\$38.50

Operating Expense per Vehicle Revenue Mile: Agency Total





## **Performance Measure Targets - 2021**

Performance Measure - Asset Type - Target % not in State of Good Repair

Equipment - Trucks and other Rubber Tire Vehicles - 75%

Facility - Administrative / Maintenance Facilities - 25%

Rolling Stock - AO - Automobile - 100% Rolling Stock - BU - Bus - 25%

Rolling Stock - CU - Cutaway - 25% Rolling Stock - MV - Minivan - 25%

Rolling Stock - VN - Van - 25%