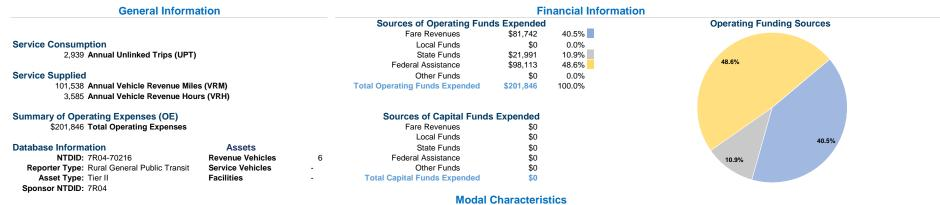
Avera Creighton Hospital 2020 Annual Agency Profile

501 Summit St P.O. Box 186

Yankton, Ne 57078-3855



Operation Characteristics

Vehicles Operated

at Maximum Service

	Directly	Purchased	Operating	Fare	Uses of Capital	Annual Vehicle	Annual Vehicle
Mode	Operated	Transportation	Expenses	Revenues	Funds Annual Unlinked	rips Revenue Miles	Revenue Hours
Demand Response	3	-	\$201,846	\$81,742	\$0	939 101,538	3,585
Total	3	-	\$201,846	\$81,742	\$0	939 101,538	3,585

Performance Measures

Demand Response

Mode

Total

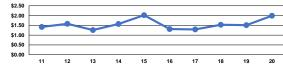
Service Efficiency

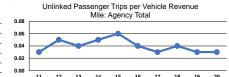
Operating Expenses per	Operating Expenses per		
Vehicle Revenue Mile	Vehicle Revenue Hour		
\$1.99	\$56.30		
\$1.99	\$56.30		

Operating Expenses per Unlinked Unlinked Trips per Unlinked Trips per Passenger Trip Vehicle Revenue Mile Vehicle Revenue Hour Mode Demand Response \$68.68 0.0 0.8 Total \$68.68 0.0 0.8

Service Effectiveness







Performance Measure Targets - 2021

Performance Measure - Asset Type - Target % not in State of Good Repair

Equipment - Trucks and other Rubber Tire Vehicles - 100%

Facility - Administrative / Maintenance Facilities - 0%

Rolling Stock - AO - Automobile - 50% Rolling Stock - BU - Bus - 50%

Rolling Stock - CU - Cutaway - 25% Rolling Stock - MV - Minivan - 35%

Rolling Stock - SV - Sports Utility Vehicle - 50%

Rolling Stock - VN - Van - 80%