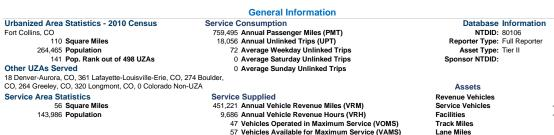
Modal Overview

Mode

Total

Vanpool

Fort Collins, Co 80521-2672



Modal Characteristics

Revenue

Vehicles

\$0

\$0



Other

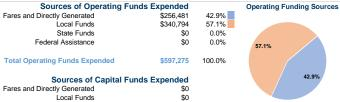
\$0

\$0

Total

\$0

\$0



Financial Information

State Funds \$0 Federal Assistance \$0 **Total Capital Funds Expended** \$0



Operation Characteristics	Operating	Fore Devenius	Uses of	Annual	Annual	Annual Vehicle	Annual Vehicle	Fixed Guideway Directional		Vehicles Operated in	Percent Ave	
Mode Vanpool	Expenses \$593,448	Fare Revenues \$153,470	Capital Funds \$0	Passenger Miles 759,495	Unlinked Trips 18,056	Revenue Miles 451,221	Revenue Hours 9,686	Route Miles 0.0	Service 57	Maximum Service 47	Spare Vehicles Age 21.3%	4.2
Total	\$593,448	\$153,470	\$0	759,495	18,056	451,221	9,686	0.0	57	47	17.5%	

Uses of Capital Funds

Facilities and

Stations

\$0

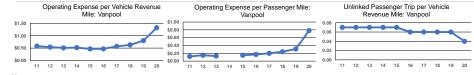
Systems and

Guideways

\$0

\$0

Performance Measures	Service	Efficiency		Service Effectiveness				
	Operating Expenses per	Operating Expenses per		Operating Expenses per Passenger	Operating Expenses per	Unlinked Trips per	Unlinked Trips per	
Mode	Vehicle Revenue Mile	Vehicle Revenue Hour	Mode	Mile	Unlinked Passenger Trip	Vehicle Revenue Mile	Vehicle Revenue Hour	
Vanpool	\$1.32	\$61.27	Vanpool	\$0.78	\$32.87	0.0	1.9	
Total	\$1.32	\$61.27	Total	\$0.78	\$32.87	0.0	1.9	



Purchased

Transportation

Notes:

aDemand Response - Taxi (DT) and non-dedicated fleets do not report fleet age data.

Vehicles Operated

in Maximum Service

Directly

Operated

47

47

Performance Measure Targets - 2021

Performance Measure - Asset Type - Target % not in State of Good Repair

Equipment - Automobiles - 63%

Equipment - Trucks and other Rubber Tire Vehicles - 22%

Facility - Administrative / Maintenance Facilities - 8%

Facility - Passenger / Parking Facilities - 2%

Rolling Stock - AO - Automobile - 31%

Rolling Stock - BR - Over-the-road Bus - 21%

Rolling Stock - BU - Bus - 30%

Rolling Stock - CU - Cutaway - 26% Rolling Stock - MV - Minivan - 29%

Rolling Stock - OR - Other - 23%

Rolling Stock - SB - School Bus - 100%

Rolling Stock - SV - Sports Utility Vehicle - 25%

Rolling Stock - TR - Aerial Tramway - 87%

Rolling Stock - VN - Van - 15%