Services for Seniors, Inc.
2020 Annual Agency Profile

Service Effectiveness

Unlinked Trips per

0.3

0.3

Vehicle Revenue Mile

Unlinked Trips per

0.7

0.7

Vehicle Revenue Hour

Operating Expenses per Unlinked

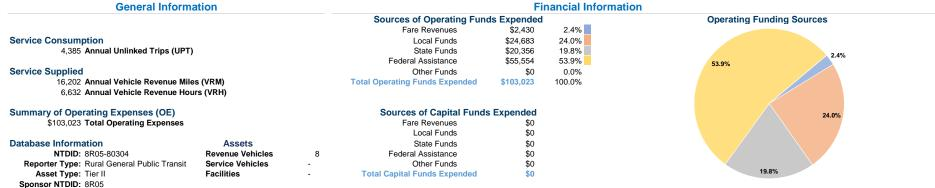
Passenger Trip

\$23.49

\$23.49

1605 16Th St P.O. Box 283

Wheatland, Wy 82201-2257



# **Modal Characteristics**

Mode

Total

Demand Response

### **Operation Characteristics**

## Vehicles Operated

at Maximum Service

Mode	Directly Operated	Purchased Transportation	Operating Expenses	Fare Revenues	Uses of Capital Funds Annual Unlinked Trips	Annual Vehicle Revenue Miles	Annual Vehicle Revenue Hours
Demand Response	4	-	\$103,023	\$2,430	\$0 4,385	16,202	6,632
Total	4	-	\$103,023	\$2,430	\$0 4,385	16,202	6,632

### **Performance Measures**

Mode


Total

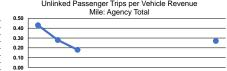
Demand Response

#### Service Efficiency

Operating Expenses per Vehicle Revenue Mile	Operating Expenses per Vehicle Revenue Hour		
\$6.36	\$15.53		
\$6.36	\$15.53		

Unlinked Passenger Trips per Vehicle Revenue





### **Performance Measure Targets - 2021**

Performance Measure - Asset Type - Target % not in State of Good Repair

Equipment - Automobiles - 100%

Equipment - Trucks and other Rubber Tire Vehicles - 50%

Facility - Administrative / Maintenance Facilities - 0%

Rolling Stock - AO - Automobile - 50%

Rolling Stock - BU - Bus - 5%

Rolling Stock - CU - Cutaway - 25%

Rolling Stock - MV - Minivan - 30%

Rolling Stock - SV - Sports Utility Vehicle - 50%

Rolling Stock - VN - Van - 25%