

## **Modal Characteristics**

\$0

# Sponsor NTDID: 8R05 Operation Characteristics

Asset Type: Tier II

# Vehicles Operated

# at Maximum Service

**Facilities** 

	Directly	Purchased	Operating	Fare	Uses of Capital	Annual Vehicle	Annual Vehicle
Mode	Operated	Transportation	Expenses	Revenues	Funds Annual Unlinked Trips	Revenue Miles	Revenue Hours
Demand Response	1	-	\$14,047	\$181	\$0 570	10,538	610
Total	1	-	\$14,047	\$181	\$0 570	10,538	610

#### **Performance Measures**

Mode Demand Response Total

#### Service Efficiency


Operating Expenses per Vehicle Revenue Mile	Operating Expenses per Vehicle Revenue Hour	
\$1.33	\$23.03	
\$1.33	\$23.03	

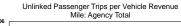
**Total Capital Funds Expended** 


Mode	Operating Expenses per Unlinked Passenger Trip	Unlinked Trips per Vehicle Revenue Mile	Unlinked Trips per Vehicle Revenue Hour
Demand Response	\$24.64	0.1	0.9
Total	\$24.64	0.1	0.9

Service Effectiveness

## Operating Expense per Vehicle Revenue Mile: Agency Total







# **Performance Measure Targets - 2021**

Performance Measure - Asset Type - Target % not in State of Good Repair

Equipment - Automobiles - 100%

Equipment - Trucks and other Rubber Tire Vehicles - 50%

Facility - Administrative / Maintenance Facilities - 0%

Rolling Stock - AO - Automobile - 50%

Rolling Stock - BU - Bus - 5%

Rolling Stock - CU - Cutaway - 25%

Rolling Stock - MV - Minivan - 30%

Rolling Stock - SV - Sports Utility Vehicle - 50%

Rolling Stock - VN - Van - 25%