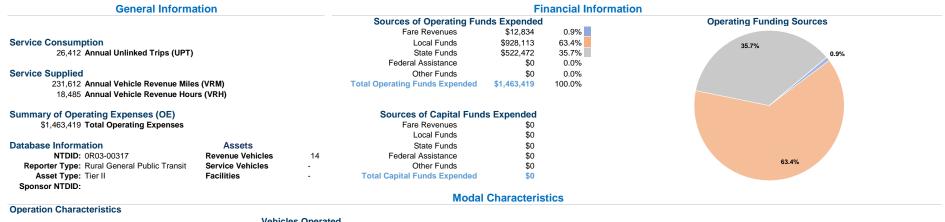
Mt Si Senior Center 2021 Annual Agency Profile

P.O. Box 806 North Bend, Wa 98045-8215



Vehicles Operated

at Maximum Service

	Directly	Purchased	Operating	Fare	Uses of Capital	Annual Vehicle	Annual Vehicle
Mode	Operated	Transportation	Expenses	Revenues	Funds Annual Unlinked Tri	s Revenue Miles	Revenue Hours
Demand Response	8	-	\$1,463,419	\$12,834	\$0 26,4	2 231,612	18,485
Total	8		\$1,463,419	\$12,834	\$0 26,4	2 231,612	18,485

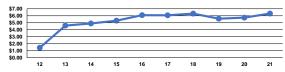
Performance Measures

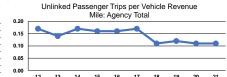
Service Efficiency

	Operating Expenses per	Operating Expenses per
Mode	Vehicle Revenue Mile	Vehicle Revenue Hour
Demand Response	\$6.32	\$79.17
Total	\$6.32	\$79.17

Service Effectiveness Operating Expenses per Unlinked Unlinked Trips per Unlinked Trips per Passenger Trip Vehicle Revenue Mile Vehicle Revenue Hour Mode Demand Response \$55.41 0.1 Total \$55.41 0.1







Performance Measure Targets - 2022

1.4

1.4

Performance Measure - Asset Type - Target % not in State of Good Repair Rolling Stock - CU - Cutaway - 0% Rolling Stock - MV - Minivan - 100%