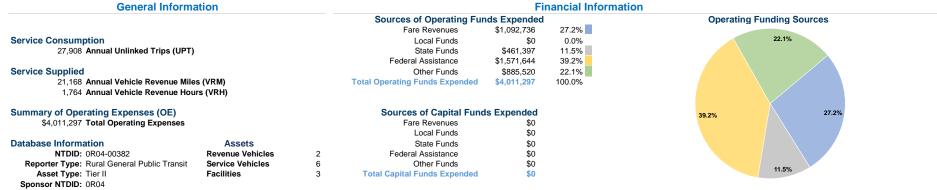
Inter-Island Ferry Authority 2021 Annual Agency Profile

333 Cold Storage Rd Ste 304 P.O. Box 470 Craig, Ak 99921



Modal Characteristics

Operation Characteristics

Vehicles Operated at Maximum Service

at Maximum Servi

| | Directly | Purchased | Operating | Fare | Uses of Capital | | Annual Vehicle | Annual Vehicle |
|-----------|----------|----------------|-------------|-------------|-----------------|---------------|----------------|----------------|
| Mode | Operated | Transportation | Expenses | Revenues | Funds Annual U | nlinked Trips | Revenue Miles | Revenue Hours |
| Ferryboat | 1 | - | \$4,011,297 | \$1,092,736 | \$0 | 27,908 | 21,168 | 1,764 |
| Total | 1 | - | \$4,011,297 | \$1,092,736 | \$0 | 27,908 | 21,168 | 1,764 |

Performance Measures

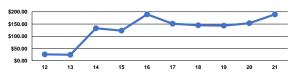
Mode Ferryboat

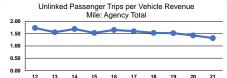
Service Efficiency

| Operating Expenses per | Operating Expenses pe |
|------------------------|-----------------------|
| Vehicle Revenue Mile | Vehicle Revenue Hou |
| \$189.50 | \$2,273.98 |
| \$189.50 | \$2 273 98 |

| | Service Effectiveness | | | | | |
|--------------------------|--|---|--|--|--|--|
| Mode Ferryboat | Operating Expenses per Unlinked Passenger Trip \$143.73 | Unlinked Trips per Vehicle Revenue Mile 1.3 | Unlinked Trips per Vehicle Revenue Hour 15.8 | | | |
| Total | \$143.73 | 1.3 | 15.8 | | | |

Operating Expense per Vehicle Revenue Mile: Agency Total





Performance Measure Targets - 2022

Performance Measure - Asset Type - Target % not in State of Good Repair

Equipment - Automobiles - 10%

Equipment - Trucks and other Rubber Tire Vehicles - 20%

Facility - Administrative / Maintenance Facilities - 0%

Facility - Passenger / Parking Facilities - 0%

Rolling Stock - AO - Automobile - 30%

Rolling Stock - BU - Bus - 30%

Rolling Stock - CU - Cutaway - 40%

Rolling Stock - FB - Ferryboat - 18%

Rolling Stock - MV - Minivan - 40%

Rolling Stock - SV - Sports Utility Vehicle - 100%

Rolling Stock - VN - Van - 25%