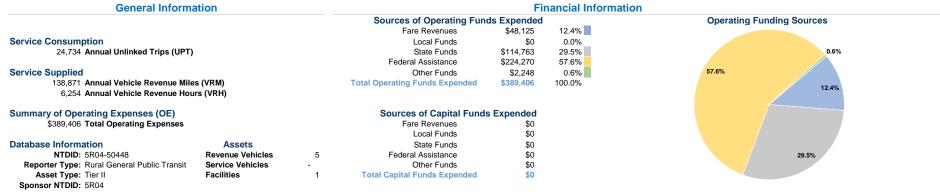
Watonwan County 2021 Annual Agency Profile

P.O. Box 467 Saint James, Mn 56081-1741

710 Second Ave S



Modal Characteristics

Operation Characteristics

Vehicles Operated

at Maximum Service

Mode	Directly Operated	Purchased Transportation	Operating Expenses	Fare Revenues	Uses of Capital Funds Annual Unlinked Ti	Annual Vehicle ps Revenue Miles	Annual Vehicle Revenue Hours
Demand Response	3	- ·	\$389,406	\$48,125	\$0 24,	734 138,871	6,254
Total	3	-	\$389,406	\$48,125	\$0 24,	734 138,871	6,254

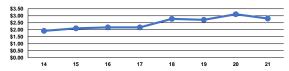
Performance Measures

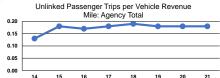
Service Efficiency

Mada	Operating Expenses per	Operating Expenses per
Mode	Vehicle Revenue Mile	Vehicle Revenue Hour
Demand Response	\$2.80	\$62.27
Total	\$2.80	\$62.27

Service Effectiveness Operating Expenses per Unlinked Unlinked Trips per Unlinked Trips per Passenger Trip Vehicle Revenue Mile Vehicle Revenue Hour Mode Demand Response \$15.74 0.2 4.0 Total \$15.74 0.2 4.0







Performance Measure Targets - 2022

Performance Measure - Asset Type - Target % not in State of Good Repair Equipment - Automobiles - 10% Equipment - Trucks and other Rubber Tire Vehicles - 10% Facility - Administrative / Maintenance Facilities - 10%

Facility - Passenger / Parking Facilities - 10% Rolling Stock - CU - Cutaway - 10%

Rolling Stock - VN - Van - 10%