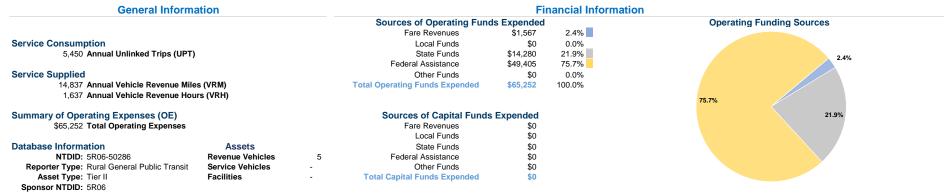
Grant County
2021 Annual Agency Profile

P.O. Box 383 Lancaster, Wi 53813



Modal Characteristics

Operation Characteristics

Vehicles Operated

at Maximum Service

Mode	Directly Operated	Purchased Transportation	Operating Expenses	Fare Revenues	Uses of Capital Funds Annual Unlinked Trips	Annual Vehicle Revenue Miles	Annual Vehicle Revenue Hours
Demand Response	1	-	\$65,252	\$1,567	\$0 5,450	14,837	1,637
Total	1	-	\$65,252	\$1,567	\$0 5,450	14,837	1,637

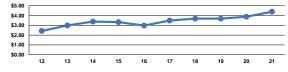
Performance Measures

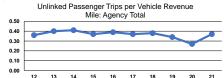
Service Efficiency

Mode	Operating Expenses per Vehicle Revenue Mile	Operating Expenses per Vehicle Revenue Hour
Demand Response	\$4.40	\$39.86
Total	\$4.40	\$39.86

Service Effectiveness Operating Expenses per Unlinked Unlinked Trips per Unlinked Trips per Vehicle Revenue Mile Mode Passenger Trip Vehicle Revenue Hour Demand Response \$11.97 0.4 3.3 Total \$11.97 0.4 3.3







Performance Measure Targets - 2022

Performance Measure - Asset Type - Target % not in State of Good Repair

Equipment - Automobiles - 33%

Equipment - Trucks and other Rubber Tire Vehicles - 29%

Facility - Administrative / Maintenance Facilities - 10%

Facility - Passenger / Parking Facilities - 10%

Rolling Stock - AO - Automobile - 77%

Rolling Stock - BU - Bus - 44%

Rolling Stock - CU - Cutaway - 47%

Rolling Stock - MV - Minivan - 51%

Rolling Stock - SB - School Bus - 0%

Rolling Stock - SV - Sports Utility Vehicle - 27%

Rolling Stock - VN - Van - 27%