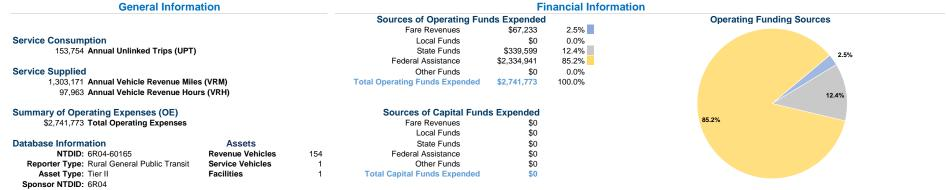
Community Action Development Corporation 2021 Annual Agency Profile

P.O. Box 989 Frederick, Ok 73542-5430

105 S Main St



Modal Characteristics

Operation Characteristics

Vehicles Operated

at Maximum Service

	Directly	Purchased	Operating	Fare	Uses of Capital	Annual Vehicle	Annual Vehicle
Mode	Operated	Transportation	Expenses	Revenues	Funds Annual Unlinked Trips	Revenue Miles	Revenue Hours
Demand Response	111	-	\$2,741,773	\$67,233	\$0 153,754	1,303,171	97,963
Total	111		\$2,741,773	\$67,233	\$0 153,754	1,303,171	97,963

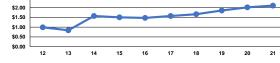
Performance Measures

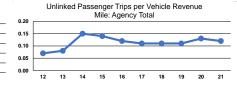
Service Efficiency

Mode	Operating Expenses per Vehicle Revenue Mile	Operating Expenses per Vehicle Revenue Hour
Demand Response	\$2.10	\$27.99
Total	\$2.10	\$27.99

Service Effectiveness Operating Expenses per Unlinked Unlinked Trips per Unlinked Trips per Vehicle Revenue Mile Mode Passenger Trip Vehicle Revenue Hour Demand Response \$17.83 0.1 1.6 Total \$17.83 0.1 1.6







Performance Measure Targets - 2022

Performance Measure - Asset Type - Target % not in State of Good Repair

Equipment - Automobiles - 33%

Equipment - Trucks and other Rubber Tire Vehicles - 33%

Facility - Administrative / Maintenance Facilities - 10%

Facility - Passenger / Parking Facilities - 0%

Rolling Stock - AO - Automobile - 30%

Rolling Stock - BR - Over-the-road Bus - 50%

Rolling Stock - BU - Bus - 24%

Rolling Stock - CU - Cutaway - 40%

Rolling Stock - MV - Minivan - 14%

Rolling Stock - SV - Sports Utility Vehicle - 83%

Rolling Stock - VN - Van - 7%