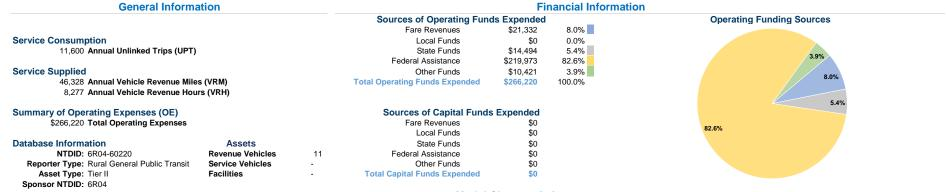
Washita Valley Community Action Council 2021 Annual Agency Profile

1000 W Minnesota Ave P.O. Box 747 Chickasha, Ok 73018-3254



Modal Characteristics

Operation Characteristics

Vehicles Operated at Maximum Service

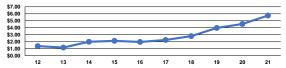
	Directly	Purchased	Operating	Fare	Uses of Capital		Annual Vehicle	Annual Vehicle
Mode	Operated	Transportation	Expenses	Revenues	Funds Annual Unlinked	l I rips	Revenue Miles	Revenue Hours
Demand Response	7	-	\$266,220	\$21,332	\$0	11,600	46,328	8,277
Total	7	-	\$266,220	\$21,332	\$0	11,600	46,328	8,277

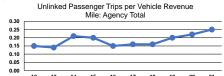
Performance Measures

Service Efficiency

	Service Effi	ciency		Service Effectiveness		
				Operating Expenses		
	Operating Expenses per	Operating Expenses per		per Unlinked	Unlinked Trips per	Unlinked Trips per
Mode	Vehicle Revenue Mile	Vehicle Revenue Hour	Mode	Passenger Trip	Vehicle Revenue Mile	Vehicle Revenue Hour
Demand Response	\$5.75	\$32.16	Demand Response	\$22.95	0.3	1.4
Total	\$5.75	\$32.16	Total	\$22.95	0.3	1.4







Performance Measure Targets - 2022

Performance Measure - Asset Type - Target % not in State of Good Repair

Equipment - Automobiles - 33%

Equipment - Trucks and other Rubber Tire Vehicles - 33%

Facility - Administrative / Maintenance Facilities - 10%

Facility - Passenger / Parking Facilities - 0%

Rolling Stock - AO - Automobile - 30%

Rolling Stock - BR - Over-the-road Bus - 50%

Rolling Stock - BU - Bus - 24%

Rolling Stock - CU - Cutaway - 40%

Rolling Stock - MV - Minivan - 14%

Rolling Stock - SV - Sports Utility Vehicle - 83%

Rolling Stock - VN - Van - 7%