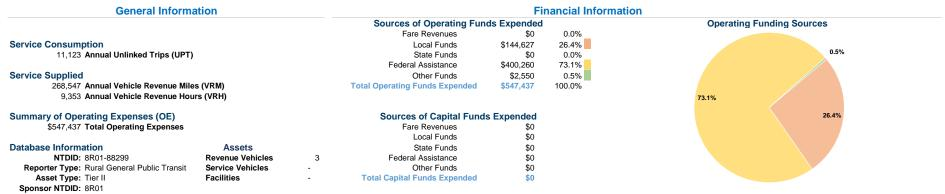
## Clear Creek County dba Roundabout Transit Solution 2021 Annual Agency Profile

405 Argentine Street P.O. Box 2000 Georgetown, Co 80444-2000



## Modal Characteristics

## **Operation Characteristics**

# Vehicles Operated

at Maximum Service

	Directly	Purchased	Operating	Fare	Uses of Capital		Annual Vehicle	Annual Vehicle
Mode	Operated	Transportation	Expenses	Revenues	Funds Annual Un	inked Trips	Revenue Miles	Revenue Hours
Bus	3	-	\$547,437	\$0	\$0	11,123	268,547	9,353
Total	3	-	\$547,437	<b>\$0</b>	\$0	11,123	268,547	9,353

#### **Performance Measures**


Mode Bus Total

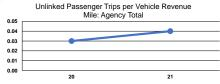
#### Service Efficiency

Operating Expenses per Vehicle Revenue Mile	Operating Expenses per Vehicle Revenue Hour	
\$2.04	\$58.53	
\$2.04	\$58.53	

	Service Effectiveness					
Mode	Operating Expenses per Unlinked Passenger Trip	Unlinked Trips per Vehicle Revenue Mile	Unlinked Trips per Vehicle Revenue Hour			
Bus	\$49.22	0.0	1.2			
Total	\$49.22	0.0	1.2			

## Operating Expense per Vehicle Revenue Mile: Agency Total





## **Performance Measure Targets - 2022**

Performance Measure - Asset Type - Target % not in State of Good Repair

Equipment - Automobiles - 58%

Equipment - Trucks and other Rubber Tire Vehicles - 31%

Facility - Administrative / Maintenance Facilities - 10%

Facility - Passenger / Parking Facilities - 3%

Rolling Stock - AO - Automobile - 38%

Rolling Stock - BR - Over-the-road Bus - 12%

Rolling Stock - BU - Bus - 30%

Rolling Stock - CU - Cutaway - 25%

Rolling Stock - MV - Minivan - 34%

Rolling Stock - OR - Other - 11%

Rolling Stock - SB - School Bus - 100%

Rolling Stock - SV - Sports Utility Vehicle - 13%

Rolling Stock - TR - Aerial Tramway - 87%

Rolling Stock - VN - Van - 17%