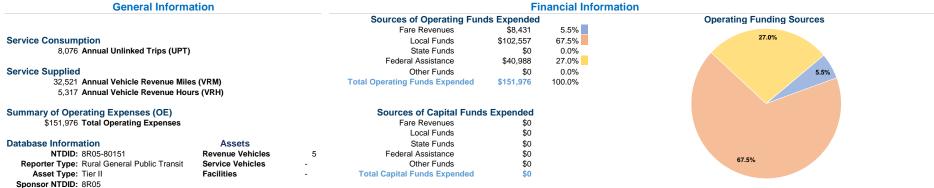
671 W Fetterman St P.O. Box 941 Buffalo, Wy 82834-2340



# **Modal Characteristics**

## **Operation Characteristics**

#### Vehicles Operated at Maximum Service

at Maximum Servi

	Directly	Purchased	Operating	Fare	Uses of Capital	Annual Vehicle	Annual Vehicle
Mode	Operated	Transportation	Expenses	Revenues	Funds Annual Unlinked Trip	s Revenue Miles	Revenue Hours
Demand Response	5	-	\$151,976	\$8,431	\$0 8,07	6 32,521	5,317
Total	5	-	\$151,976	\$8,431	\$0 8,07	6 32,521	5,317

#### **Performance Measures**

#### Service Efficiency

 Mode
 Operating Expenses per Vehicle Revenue Mile
 Operating Expenses per Vehicle Revenue Mile

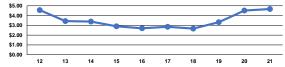
 Demand Response
 \$4.67

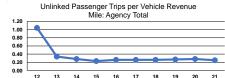
 Total
 \$4.67

Operating Expenses per Vehicle Revenue Hour \$28.58 \$28.58

Service Effectiveness Operating Expenses per Unlinked Unlinked Trips per Unlinked Trips per Passenger Trip Vehicle Revenue Mile Vehicle Revenue Hour Mode Demand Response \$18.82 0.2 1.5 Total \$18.82 0.2 1.5

## Operating Expense per Vehicle Revenue Mile: Agency Total





# **Performance Measure Targets - 2022**

Performance Measure - Asset Type - Target % not in State of Good Repair

Equipment - Automobiles - 100%

Equipment - Trucks and other Rubber Tire Vehicles - 100%

Facility - Administrative / Maintenance Facilities - 0%

Rolling Stock - AO - Automobile - 65%

Rolling Stock - BU - Bus - 45%

Rolling Stock - CU - Cutaway - 45% Rolling Stock - MV - Minivan - 35%

Rolling Stock - SV - Sports Utility Vehicle - 50%

Rolling Stock - VN - Van - 15%