2022 Annual Agency Profile - Bois Forte Reservation Tribal Council (NTD ID 55252)

Mailing Address: 5344 LAKESHORE DR

Website: http://www.boisforte.com/

ORR, MN 55771-8157

Geographic	Coverage
------------	----------

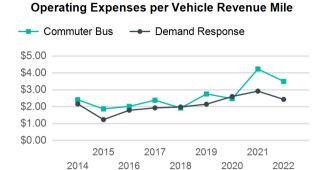
Service Consumed

Primary Urbanized/Rural Area Minnesota Non-UZA Annual Unlinked Trips (UPT) 25,079

Other Areas Served:

Assets	Service Supplied
--------	------------------

Revenue Vehicles	25	Annual Vehicle Revenue Miles (VRM)	435,048
Service Vehicles	0	Annual Vehicle Revenue Hours (VRH)	15,171
Facilities	1	Vehicles Operated in Maximum Service (VOMS)	11

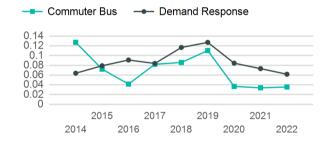


Modal Characteristics

Mode	Annual Unlinked Passenger Trips	Directly Operated VOMS	Purchased Transportation VOMS	Annual Vehicle Revenue Miles	Annual Vehicle Revenue Hours
Commuter Bus	2,411	3	0	67,906	2,221
Demand Response	22,668	8	0	367,142	12,950
Total	25,079	11	0	435,048	15,171

Metrics	Service E	Service Efficiency		vice Effectivenes	SS
Mode	OE per VRM	OE per VRH	UPT per VRM	UPT per VRH	OE per UPT
Commuter Bus Demand Response	\$3.45 \$2.40	\$105.33 \$67.96	0.0 0.1	1.1 1.8	\$97.03 \$38.82
Total	\$2.56	\$73.43	0.1	1.7	\$44.42

Unlinked Passenger Trip per Vehicle Revenue Mile



p. 1 of 2

2022 Annual Agency Profile - Bois Forte Reservation Tribal Council (NTD ID 55252)

2022 Funding Breakdown

Summary of Operating Expenses (OE)

Mode	Operating Expenses	Fare Revenues
Commuter Bus Demand Response	\$233,946 \$880,078	\$29,726 \$123,796
Total	\$1,114,024	\$153,522

Sources of Operating Funds Expended

Total Operating Funds Expended	\$1,114,024
State Government	\$0 \$0
Local Government	\$0
Federal Government	\$960,502
Directly Generated	\$153,522

Sources of Capital Funds Expended

Directly Generated	\$0
Federal Government	\$90,979
Local Government	\$0
State Government	\$0
Total Capital Funds Expended	\$90,979

2022 Asset Management

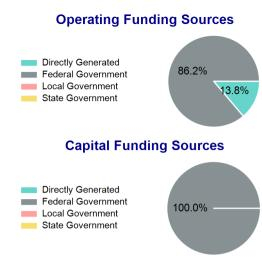
Transit Asset Management (TAM) Tier Tier II TAM Sponsor NTD ID

Metrics

2022 Performance Measure - Asset - 2023 Target				
(% not in State of Good Repair)				
Cocility.	Administrative / Maintenance Facilities	00/		

Facility - Administrative / Maintenance Facilities - 0% Rolling Stock - CU - Cutaway - 50% Rolling Stock - MV - Minivan - 0%

	Average Fleet
Mode	Age in Years
Commuter Bus	3.3
Demand Response	4.0



p. 2 of 2