2022 Annual Agency Profile - Pueblo of Santa Ana (NTD ID 66152)

Mailing Address: 2 DOVE RD Website: http://www.santaana-nsn.gov/

BERNALILLO, NM 87004-5906

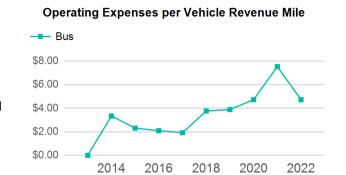
Geographic Coverage	Service Consumed
---------------------	------------------

Primary Urbanized/Rural Area New Mexico Non-UZA Annual Unlinked Trips (UPT) 4,911

Other Areas Served:

Albuquerque, NM

Asse	ets	Service Supplied	
Revenue Vehicles	6	Annual Vehicle Revenue Miles (VRM)	41,991
Service Vehicles	0	Annual Vehicle Revenue Hours (VRH)	2,880
Facilities	0	Vehicles Operated in Maximum Service (VOMS)	3

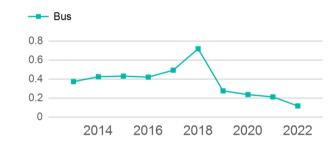


Modal Characteristics

Mode	Annual Unlinked Passenger Trips	Directly Operated VOMS	Purchased Transportation VOMS	Annual Vehicle Revenue Miles	Annual Vehicle Revenue Hours
Bus	4,911	3	0	41,991	2,880
Total	4,911	3	0	41,991	2,880

Metrics	Service Efficiency		Service Effectivene		SS
Mode	OE per VRM	OE per VRH	UPT per VRM	UPT per VRH	OE per UPT
Bus	\$4.71	\$68.71	0.1	1.7	\$40.30
Total	\$4.71	\$68.71	0.1	1.7	\$40.30

Unlinked Passenger Trip per Vehicle Revenue Mile



p. 1 of 2

2022 Annual Agency Profile - Pueblo of Santa Ana (NTD ID 66152)

2022 Funding Breakdown

Summary of	Operating	Expenses	(OE)
------------	-----------	----------	------

Operating

Expenses

\$197,889

\$197,889

Fare

\$0

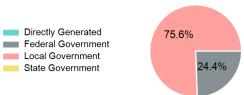
\$0

Revenues

Sources of Operating Funds Expended

Total Operating Funds Expended	\$197,889
State Government	\$0
Local Government	\$149,515
Federal Government	\$48,374
Directly Generated	\$0

Operating Funding Sources



Capital Funding Sources



Sources of Capital Funds Expended

Directly Generated Federal Government	\$0 \$0
Local Government State Government	\$0 \$0
Total Capital Funds Expended	\$0

2022 Asset Management

Transit Asset Management (TAM) Tier Tier II TAM Sponsor NTD ID

Metrics

2022 Performance Measure - Asset - 2023 Target (% not in State of Good Repair)

Rolling Stock - BU - Bus - 100%
Rolling Stock - CU - Cutaway - 33%
Rolling Stock - MV - Minivan - 100%
Rolling Stock - VN - Van - 100%

Mode

Bus

Total

Mode	Average Fleet Age in Years
Bus	8.0

p. 2 of 2