# 2022 Annual Agency Profile - Kern Regional Transit (NTD ID 91059)

Mailing Address: 2700 M ST Website: http://kerntransit.org/

BAKERSFIELD, CA 93301-2375

**Revenue Vehicles** 

**Service Vehicles** 

**Facilities** 

# **Service Consumed**

Annual Unlinked Trips (UPT) 198,906

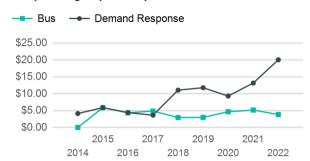
Assets		Service Supplied	vice Supplied	
	70	Annual Vehicle Revenue Miles (VRM)	2,052,596	
	1	Annual Vehicle Revenue Hours (VRH)	76,030	
	1	Vehicles Operated in Maximum Service (VOMS)	40	

# **Modal Characteristics**

Mode	Annual Unlinked Passenger Trips	Directly Operated VOMS	Purchased Transportation VOMS	Annual Vehicle Revenue Miles	Annual Vehicle Revenue Hours
Demand Response	64,918	0	16	264,953	28,928
Bus	133,988	0	24	1,787,643	47,102
Total	198,906	0	40	2,052,596	76,030

Metrics	Service E	fficiency	Ser	vice Effectivenes	SS
Mode	OE per VRM	OE per VRH	UPT per VRM	UPT per VRH	OE per UPT
Demand Response Bus	\$17.65 \$3.84	\$161.69 \$145.74	0.2 0.1	2.2 2.8	\$72.05 \$51.23
Total	\$5.62	\$151.81	0.1	2.6	\$58.03

### Operating Expenses per Vehicle Revenue Mile



# Unlinked Passenger Trip per Vehicle Revenue Mile



p. 1 of 2

# 2022 Annual Agency Profile - Kern Regional Transit (NTD ID 91059)

# 2022 Funding Breakdown

# **Summary of Operating Expenses (OE)**

# Mode Expenses Expenses Fare Revenues Demand Response Bus \$4,677,388 \$68,780 \$398,020 Total \$11,541,919 \$466,800

# Sources of Operating Funds Expended

Total Operating Funds Expended	\$11,541,919
Local Government State Government	\$7,906,330 \$1,774,843
Federal Government	\$1,116,537
Directly Generated	\$744,209

# **Sources of Capital Funds Expended**

Directly Generated	\$0
Federal Government	\$0
Local Government	\$0
State Government	\$229,367

Total Capital Funds Expended \$229,367

# **2022 Asset Management**

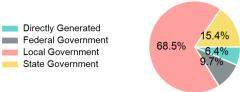
Transit Asset Management (TAM) Tier Tier II TAM Sponsor NTD ID A0008

### **Metrics**

2022 Performance Measure - Asset - 2023 Target (% not in State of Good Repair)

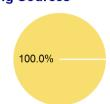
Mode	Average Fleet Age in Years
Demand Response	10.4
Bus	9.3

### **Operating Funding Sources**



### **Capital Funding Sources**





p. 2 of 2