2023 Annual Agency Profile - Island Transit (NTD ID 00298)

Mailing Address: 19758 STATE ROUTE 20

COUPEVILLE, WA

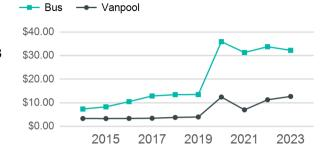
Website: https://www.islandtransit.org/

Service	Consumed
00. 1.00	Ouncamou

Annual Unlinked Trips (UPT) 453,706

Assets Service Supplied

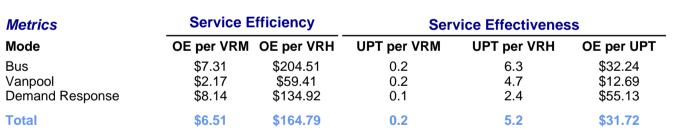
Revenue Vehicles 133 Annual Vehicle Revenue Miles (VRM) 2,212,448
Service Vehicles 32 Annual Vehicle Revenue Hours (VRH) 87,334
Facilities 8 Vehicles Operated in Maximum Service (VOMS) 53



Operating Expenses per Vehicle Revenue Mile

Modal Characteristics

Mode	Annual Unlinked Passenger Trips	Directly Operated VOMS	Purchased Transportation VOMS	Annual Vehicle Revenue Miles	Annual Vehicle Revenue Hours
Bus	337,855	16	0	1,491,052	53,270
Vanpool	68,070	27	0	397,965	14,540
Demand Response	47,781	10	0	323,431	19,524
Total	453,706	53	0	2,212,448	87,334



Unlinked Passenger Trip per Vehicle Revenue Mile



p. 1 of 2

2023 Annual Agency Profile - Island Transit (NTD ID 00298)

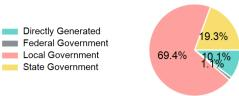
2023 Funding Breakdown

Summary of Operating Expenses (OE)

Sources of Operating Funds Expended

Total Operating	\$14,392,048
State Government	\$2,782,041
Local Government	\$9,992,870
Federal Government	\$157,424
Directly Generated	\$1,459,713

Operating Funding Sources



Fare Operating Expenses Mode Revenues \$10,894,046 \$0 Bus \$863,799 \$0 Vanpool Demand Response \$2,634,203 \$0 \$0 **Total** \$14,392,048

Sources of Capital Funds Expended

\$9,588
\$0
\$1,945,187
\$899,624

Total Capital Funds Expended \$2,854,399

Funds Expended

Capital Funding Sources





2023 Asset Management

Transit Asset Management (TAM) Tier Tier II

TAI

TAM Sponsor NTD ID

Metrics

Mode	Average Fleet Age in Years
Bus	8.1
Vanpool	8.5
Demand Response	6.0

p. 2 of 2