## 2023 Annual Agency Profile - Town of Warwick (NTD ID 20214)

**Mailing Address:** 132 KINGS HWY Website: https://www.townofwarwick.org/municipal-transit/

WARWICK, NY

Geographic Coverage		Service Consumed	
Primary Urbanized/Rural Area	Middletown, NY	Annual Unlinked Trips (UPT)	24,634
Service Area Population	32,027		
Service Area Sq. Miles	101		
Other Areas Served:			

Otl

Middletown, NY, New York Non-UZA

**Assets** 

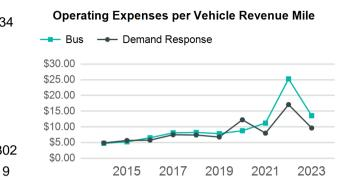
		• •	
Revenue Vehicles	18	Annual Vehicle Revenue Miles (VRM)	107,30
Service Vehicles		Annual Vehicle Revenue Hours (VRH)	8,619
Facilities	1	Vehicles Operated in Maximum Service (VOMS)	6

# **Modal Characteristics**

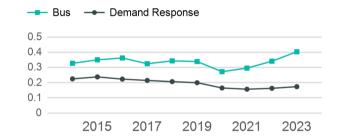
**Service Supplied** 

Mode	Annual Unlinked Passenger Trips	Directly Operated VOMS	Purchased Transportation VOMS	Annual Vehicle Revenue Miles	Annual Vehicle Revenue Hours
Bus	10,532	1	0	26,110	2,450
Demand Response	14,102	5	0	81,192	6,169
Total	24,634	6	0	107,302	8,619

Metrics	Service E	Service Efficiency		Service Effectiveness	
Mode	OE per VRM	OE per VRH	UPT per VRM	UPT per VRH	OE per UPT
Bus Demand Response	\$13.56 \$9.66	\$144.49 \$127.13	0.4 0.2	4.3 2.3	\$33.61 \$55.61
Total	\$10.61	\$132.06	0.2	2.9	\$46.21







p. 1 of 2

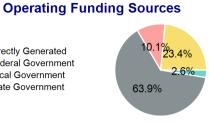
## 2023 Annual Agency Profile - Town of Warwick (NTD ID 20214)

### 2023 Funding Breakdown

### **Summary of Operating Expenses (OE)**

#### **Sources of Operating Funds Expended**

Directly Generated
Federal Government
Local Government
State Government



Mode	Operating Expenses	Fare Revenues
Bus	\$353,995	\$0
Demand Response	\$784,235	\$0
Total	\$1,138,230	\$0

**Directly Generated** \$29,804 Federal Government \$727,039 **Local Government** \$114,484 \$266,903 State Government **Total Operating** \$1,138,230 **Funds Expended** 

#### **Capital Funding Sources**

#### **Sources of Capital Funds Expended**

**Directly Generated** Federal Government \$0 **Local Government** \$0 \$0 State Government

Federal Government Local Government State Government

Directly Generated

**Total Capital Funds Expended** \$0

#### **2023 Asset Management**

**Transit Asset Management (TAM) Tier** Tier II **TAM Sponsor NTD ID** A0023

#### **Metrics**

Mode	Average Fleet Age in Years
Bus	3.7
Demand Response	3.7

p. 2 of 2