# 2023 Annual Agency Profile - Little Kanawha Transit Authority (NTD ID 30162)

**Mailing Address:** 

6162 S. CALHOUN HIGHWAY

Website: http://www.littlekanawhabus.com/

MOUNT ZION, WV

_	•	$\sim$		
SOLV		ľ'nn	cum	$\alpha$
Serv		CUII	Sull	Cu

**Annual Unlinked Trips (UPT)** 

28,262

## Sarvice Supplied

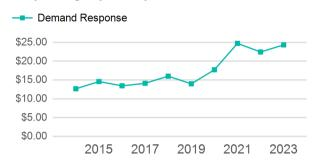
Assets		Service Supplied		
Revenue Vehicles	13	Annual Vehicle Revenue Miles (VRM)	138,001	
Service Vehicles	2	Annual Vehicle Revenue Hours (VRH)	15,349	
Facilities	1	Vehicles Operated in Maximum Service (VOMS)	10	

### **Modal Characteristics**

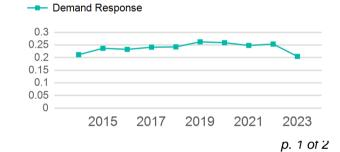
Mode	Annual Unlinked Passenger Trips	Directly Operated VOMS	Purchased Transportation VOMS	Annual Vehicle Revenue Miles	Annual Vehicle Revenue Hours
Demand Response	28,262	10	0	138,001	15,349
Total	28,262	10	0	138,001	15,349

Metrics	Service E	Service Efficiency		Service Effectiveness			
Mode	OE per VRM	OE per VRH	UPT per VRM	UPT per VRH	OE per UPT		
Demand Response	\$4.98	\$44.79	0.2	1.8	\$24.32		
Total	\$4.98	\$44.79	0.2	1.8	\$24.32		

#### Operating Expenses per Vehicle Revenue Mile



#### Unlinked Passenger Trip per Vehicle Revenue Mile



## 2023 Annual Agency Profile - Little Kanawha Transit Authority (NTD ID 30162)

## 2023 Funding Breakdown

Summary	of (	Operating	<b>Expenses</b>	(OE)
---------	------	-----------	-----------------	------

Mode

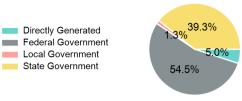
**Total** 

**Demand Response** 

### **Sources of Operating Funds** Expended

\$687,440
\$269,872
\$8,786
\$374,520
\$34,262

#### **Operating Funding Sources**



## **Capital Funding Sources**



Federal Government \$0 \$0 **Local Government** \$0 State Government \$0

**Total Capital Funds Expended** 

#### Directly Generated Federal Government Local Government

State Government

## **2023 Asset Management**

**Transit Asset Management (TAM) Tier** Tier II

Operating

**Expenses** 

\$687,440

\$687,440

**Fare** 

\$0

\$0

Revenues

**TAM Sponsor NTD ID** 

3R05

#### **Metrics**

	Average Fleet
Mode	Age in Years
Demand Response	7.4

p. 2 of 2