2023 Annual Agency Profile - Municipality of Hatillo (NTD ID 40151)

Mailing Address: 128 AVE FD ROOSEVELT Website:

HATILLO, PR

Service Consumed

Annual Unlinked Trips (UPT) 3,654

4

38,486

Arecibo, PR

Service Area Sq. Miles 42

Other Areas Served:

Service Area Population

Primary Urbanized/Rural Area

Service Supplied

Revenue Vehicles10Annual Vehicle Revenue Miles (VRM)50,510Service VehiclesAnnual Vehicle Revenue Hours (VRH)7,372

Facilities 2 Vehicles Operated in Maximum Service (VOMS)

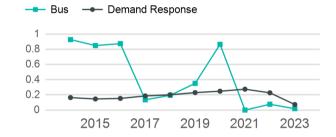
Operating Expenses per Vehicle Revenue Mile --- Bus --- Demand Response \$100.00 \$80.00 \$60.00 \$40.00 \$20.00 \$0.00

Modal Characteristics

Mode	Annual Unlinked Passenger Trips	Directly Operated VOMS	Purchased Transportation VOMS	Annual Vehicle Revenue Miles	Annual Vehicle Revenue Hours
Bus	10	1	0	560	52
Demand Response	3,644	3	0	49,950	7,320
Total	3,654	4	0	50,510	7,372

Metrics	Service E	fficiency	Serv	vice Effectivenes	SS
Mode	OE per VRM	OE per VRH	UPT per VRM	UPT per VRH	OE per UPT
Bus Demand Response	\$34.01 \$2.57	\$366.25 \$17.51	0.0 0.1	0.2 0.5	\$1,904.50 \$35.17
Total	\$2.91	\$19.97	0.1	0.5	\$40.29

Unlinked Passenger Trip per Vehicle Revenue Mile



p. 1 of 2

2023 Annual Agency Profile - Municipality of Hatillo (NTD ID 40151)

2023 Funding Breakdown

Summary of Operating Expenses (OE)	Summar	y of O	perating	Expenses	(OE)
------------------------------------	--------	--------	----------	-----------------	------

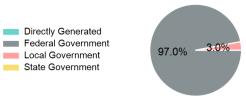
Mode	Operating Expenses	Fare Revenues
Bus Demand Response	\$19,045 \$128,176	\$0 \$0
Total	\$147,221	\$0

Sources of Operating Funds Expended

Directly Generated	\$0
Federal Government	\$142,835
Local Government	\$4,386
State Government	\$0
Total Operating Funds Expended	\$147,221

Operating Funding Sources

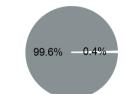
Capital Funding Sources



Sources of Capital Funds Expended

Directly Generated	\$0
Federal Government	\$194,368
Local Government	\$688
State Government	\$0

Directly Generated Federal Government Local Government State Government



Total Capital Funds Expended \$195,056

2023 Asset Management

Transit Asset Management (TAM) Tier Tier II TAM Sponsor NTD ID 4R09

Metrics

Mode	Average Fleet Age in Years
Bus	4.3
Demand Response	4.0

p. 2 of 2