# 2023 Annual Agency Profile - Municipality of Juncos (NTD ID 40165)

Mailing Address: PASEO ESCUTE Website:

JUNCOS, PR

Geographic Covera	age	Service Consumed	
Primary Urbanized/Rural Area	San Juan, PR	Annual Unlinked Trips (UPT)	27,774
Service Area Population	38,155		
Service Area Sq. Miles	27		
Other Areas Served:			

Service Supplied

Revenue Vehicles	8	Annual Vehicle Revenue Miles (VRM)	78,507
Service Vehicles	3	Annual Vehicle Revenue Hours (VRH)	9,475
Facilities	1	Vehicles Operated in Maximum Service (VOMS)	7

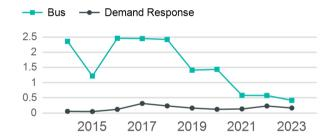
### **Modal Characteristics**

Mode	Annual Unlinked Passenger Trips	Directly Operated VOMS	Purchased Transportation VOMS	Annual Vehicle Revenue Miles	Annual Vehicle Revenue Hours
Bus	24,436	5	0	58,572	6,620
Demand Response	3,338	2	0	19,935	2,855
Total	27,774	7	0	78,507	9,475

Metrics	Service E	Efficiency	Serv	vice Effectivenes	SS
Mode	OE per VRM	OE per VRH	UPT per VRM	UPT per VRH	OE per UPT
Bus Demand Response	\$3.22 \$5.51	\$28.45 \$38.47	0.4 0.2	3.7 1.2	\$7.71 \$32.90
Total	\$3.80	\$31.47	0.4	2.9	\$10.74

# Operating Expenses per Vehicle Revenue Mile — Bus — Demand Response \$20.00 \$15.00 \$10.00 \$5.00 \$0.00 2015 2017 2019 2021 2023

# Unlinked Passenger Trip per Vehicle Revenue Mile



p. 1 of 2

## 2023 Annual Agency Profile - Municipality of Juncos (NTD ID 40165)

### 2023 Funding Breakdown

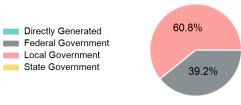
Summary of	of Operating	<b>Expenses</b>	(OE)
------------	--------------	-----------------	------

Mode	Operating Expenses	Fare Revenues
Bus Demand Response	\$188,352 \$109,818	\$0 \$0
Total	\$298,170	\$0

### Sources of Operating Funds Expended

Directly Generated	\$0
Federal Government	\$116,980
Local Government	\$181,190
State Government	\$0
Total Operating Funds Expended	\$298,170

### **Operating Funding Sources**

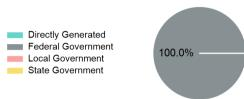


### **Sources of Capital Funds Expended**

Directly Generated	\$0
Federal Government	\$199,548
Local Government	\$0
State Government	\$0

Total Capital Funds Expended \$199,548

### **Capital Funding Sources**



### **2023 Asset Management**

Transit Asset Management (TAM) Tier Tier II TAM Sponsor NTD ID 4R09

### **Metrics**

Mode	Average Fleet Age in Years
Bus	8.5
Demand Response	15.0

p. 2 of 2