## 2023 Annual Agency Profile - Cabarrus County (NTD ID 40214)

Mailing Address: 65 CHURCH ST S Website: https://www.cabarruscounty.us/departments/transportation

CONCORD, NC

Geographic Cover	age	Service Consumed
Primary Urbanized/Rural Area	Concord, NC	Annual Unlinked Trips (UPT) 63,967
Service Area Population	181,468	
Service Area Sq. Miles	363	
Other Areas Served:		
North Caro	lina Non-UZA	
Assets		Service Supplied

Revenue Vehicles 20 Annual Vehicle Revenue Miles (VRM) 482,357
Service Vehicles Annual Vehicle Revenue Hours (VRH) 21,659

Facilities Vehicles Operated in Maximum Service (VOMS)

# Operating Expenses per Vehicle Revenue Mile Demand Response \$10.00 \$8.00 \$6.00 \$4.00 \$2.00 \$0.00 2015 2017 2019 2021 2023

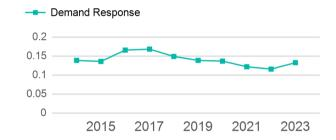
### **Modal Characteristics**

Mode	Annual Unlinked Passenger Trips	Directly Operated VOMS	Purchased Transportation VOMS	Annual Vehicle Revenue Miles	Annual Vehicle Revenue Hours	
Demand Response	63,967	21	0	482,357	21,659	
Total	63,967	21	0	482,357	21,659	

Metrics	Service E	Efficiency	Serv	vice Effectivenes	SS
Mode	OE per VRM	OE per VRH	UPT per VRM	UPT per VRH	OE per UPT
Demand Response	\$5.11	\$113.85	0.1	3.0	\$38.55
Total	\$5.11	\$113.85	0.1	3.0	\$38.55

# Unlinked Passenger Trip per Vehicle Revenue Mile

21



p. 1 of 2

# 2023 Annual Agency Profile - Cabarrus County (NTD ID 40214)

### 2023 Funding Breakdown

Summary of	<b>Operating</b>	Expenses	(OE)
------------	------------------	----------	------

Mode

**Total** 

**Demand Response** 

Operating

**Expenses** 

\$2,465,843

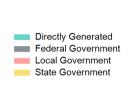
\$2,465,843

### Sources of Operating Funds Expended

<b>Total Operating</b>	\$2,465,843
State Government	\$272,226
Local Government	\$1,792,453
Federal Government	\$399,664
Directly Generated	\$1,500

### **Capital Funding Sources**

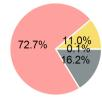
**Operating Funding Sources** 



Directly Generated
Federal Government

Local Government

State Government



33.3%

33.3%

33.3%

### **Sources of Capital Funds Expended**

Directly Generated	\$389,407
Federal Government	\$389,407
Local Government	\$0
State Government	\$389,407

Total Capital Funds Expended \$1,168,221

**Funds Expended** 

### **2023 Asset Management**

Transit Asset Management (TAM) Tier Tier II TAM Sponsor NTD ID 4R06

Fare

\$0

**\$0** 

Revenues

### **Metrics**

Mode	Average Fleet Age in Years
Demand Response	7.9

p. 2 of 2